All Saints Apartments PAB



Finance and Governance Committee

Michael Kerrigan

Legislative Summary

Resolution request to approve and evidence the intention of the City and County of Denver to issue an amount not to exceed \$11M of Multifamily Housing Revenue Bonds for the All Saints Apartments project to support the acquisition, construction, and equipping of an affordable housing project.

- The All Saints project is a new construction of a 4-story, 63-unit affordable housing project to be located 2559 S. Federal Blvd.
- Developer is Archdiocesan Housing, Inc. or their affiliates.
- The project is anticipated to serve senior citizens up to a maximum of 60% of the Area
 Median Income.
- The project is anticipated to consist of 59 one-bedroom units and 4 studio units.



PAB Overview

Private Activity Bond (PAB) capacity

- PABs are tax-exempt bonds issued by or on behalf of the City, often to help attract
 investments into projects with a public benefit, like affordable housing.
- Through PABs, the City can borrow at tax-exempt rates for entities to lower the borrowing costs, but the City does not pledge its credit for these bonds.
- PABs allow entities to access Low-Income Housing Tax Credits (LIHTC), which further reduces the borrowing costs.
- The Internal Revenue Service allows a limited amount of tax-exempt PABs to be issued, thus
 creating a PAB allocation process based on a state's population.
- PABs are <u>not</u> voter-approved bonds pledging the City's full faith and credit.

PAB Financing

City intends to use a portion of its PAB capacity for the project

- PAB is a tax-exempt borrowing tool for a privately-owned project which meets a
 qualified public purpose in this case long-term affordable rental housing.
 - Interest paid on the bonds is exempt from federal taxation, thus lowering the interest rate and costs for the project.
 - If a multi-family project is awarded 4% LIHTCs, the IRS requires at least 50% of the project costs to be financed with PABs.
 - The amount of PABs that can be issued in a state is limited under federal law based on the state's population; the issuer must therefor allocate a portion of the limited PAB capacity to the financing.
- PAB issuance typically requires two legislative actions:
 - 1. Inducement Resolution- reserves the PAB capacity for the project.
 - 2. Bond Ordinance- approves the bonds and related financing documents.

Inducement Resolution

- Officially reserves \$11,000,000 of PAB capacity specifically for the All Saints Apartments project.
- Requires the project to come back to City Council to issue the bonds and approve all necessary financing documents.
- After passage the Inducement Resolution sets a date of reference for IRS regulations.
 - Costs incurred 60 days prior to the Inducement Resolution become eligible bond expenses.

Anticipated Timeline

- Inducement resolution timeline
 - Week of March 6, 2023- Committee or consent
 - March 14, 2023- Mayor Council
 - March 20, 2023- City Council meeting
- Summer/Fall 2023-

Come back to City Council for bond ordinance approval and committee presentation.

Questions:

Michael.Kerrigan@denvergov.org

720-913-5550





What is a PAB?

- A bond issued by local and state governments and agencies for the purpose of financing a project that is owned and operated by a private party.
- The interest paid on the bonds is exempt from Federal taxation.
- Essentially a PAB lowers the financing costs for a project.
 - Provides opportunities for affordable housing projects to be completed.
- The Internal Revenue Service allows a limited amount of tax-exempt PABs to be issued, thus creating the PAB allocation process based on a state's population.



PAB Allocation Process- administered by DOLA

Total PAB capacity based on state's population

Colorado was awarded \$700,791,120 in 2023

50% of Cap to State Authorities-\$350,395,560

- •Colorado Housing and Finance Authority (CHFA)
- Colorado Agriculture Development Authority (CADA)

48% of Cap to Local Issuers-\$336,662,358

- •Denver- \$42,903,655
- •Colorado Springs- \$29,163,118
- •Aurora- \$23,457,137
- •Douglas County- \$13,757,652
- •El Paso County- \$13,533,848

2% of Cap to Statewide Balance- \$13,733,202

- •Remaining or relinquished PAB Cap
- •Available to all issuers upon application to DOLA
- •September 15th, relinquished PAB Cap becomes part of the statewide balance
- •December 31st, unallocated PAB Cap expires unless distributed to a local authority with the ability to carryforward up to 3 years



PAB Allocation Parameters

- Once local government is awarded the PAB allocation, the IRS allows the PAB allocation to be carried forward up to 3 years.
- By Feb. 15 each year the IRS requires issuers to make an irrevocable election for the carryforward from the previous year.
 - Issuers elect to carry forward their PAB into "buckets". Historically Denver has designated its carryforward towards Single Family Mortgage/MCC and Multifamily uses.
- Typically, the City applies for and receives additional PAB allocation from the unused Statewide Balance.



City Use of PABs

- Typically in Denver PABs have been used for:
 - Affordable Housing Projects
 - Mortgage Credit Certificate Programs

City's PAB Partners

- Denver Housing Authority
 - Provides affordable housing options to citizens
- Colorado Housing Finance Authority
 - Provides affordable housing and financing options for income restricted housing units
- Private Developers
 - Provides Low Income Housing Tax Credit projects creating income restricted housing units.



Denver's Current PAB Allocations as of February 2023

Sources and Uses of PAB Allocation									
DAR Voor	<u>Sources</u>		Head	Source/Use Description	Rema	aining PAB (incl.	Current Carryforward Amounts Remaining		Fundadia a
PAB Year			<u>Uses</u>			proposed)	Single Family & MCC	<u>Multifamily</u>	<u>Expiration</u>
2023	\$	42,903,655		Direct Allocation for 2023	\$	42,903,655	TBD in Feb. '24	TBD in Feb. '24	12/31/2026
2022	\$	2,500,000 39,668,757	•	3) \$32MM- 2023 DHA Delegation- Sun Valley Flo \$37MM- 2022 DHA Delegation- Sun Valley Sol 2022 Statewide Balance Award Direct Allocation for 2022	\$	1,000,000	\$ -	\$ 41,168,757	12/31/2025
2021	\$ \$	6,814,851 40,412,528	\$ (684,46 \$ (19,541,66	\$32MM- 2023 DHA Delegation- Sun Valley Flo \$37MM- 2022 DHA Delegation- Sun Valley Sol \$19.5MM- Northfield Flats \$23.67MM- MOC Freshlo 2021 Statewide Balance Award Direct Allocation for 2021	\$	-	\$ -	\$ 20,872,910	12/31/2024
2020	\$ \$ \$	2,000,000 1,370,000 38,110,648	\$ (2,000,00 \$ (2,165,11	1.) \$37MM- 2022 DHA Delegation- Sun Valley Sol (2) \$2MM- CHFA Delegation for Aspgren (3) \$15.425MM- Mercy The Rose on Colfax (3) Additional \$2MM assignment to DHA for Thrive (4) Delegation Agreement from CHFA for Northfield Flats (5) Delegation Agreement from CHFA for Freshlo (6) Direct Allocation for 2020	\$	-	\$ -	\$ -	12/31/2023
Total PAB A	Allocat	tion Capacity:	•		\$	43,903,655	\$ -	\$ 62,041,667	



⁻ This color represents proposed PAB uses & sources.

⁻ This color represents induced PAB uses.



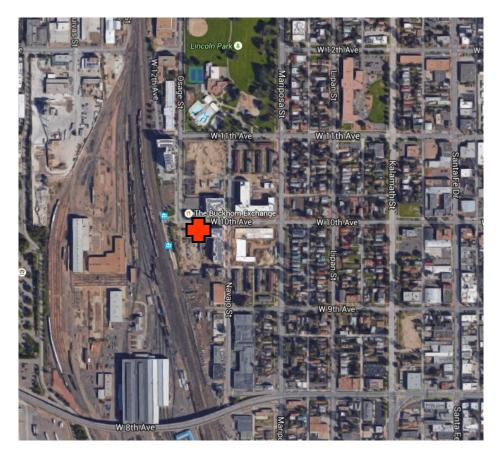
Projects/Programs Supported by Denver's PAB Allocation

- 2300 Welton
- Mariposa Phase VII
- The Colburn
- The Stella
- Avenida del Sol
- Rhonda's Place
- The Forum

- The Rose on Colfax
- FreshLo
- Northfield Flats
- Various CHFA Projects
- Various DHA Projects
- Various MCC Programs



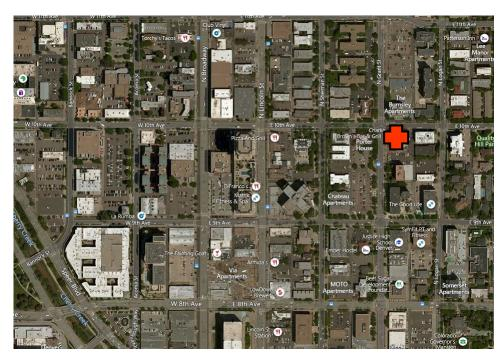
Mariposa Phase VII- 10th and Osage





- •Phase VII is a project in the larger Mariposa Development
- •Mix of 45 senior/disabled apartment housing units.
- •All 45 units are ADA assessable
 - •10 units @ 50% AMI
 - •35 units @ 60% AMI

The Colburn- 980 Grant St.

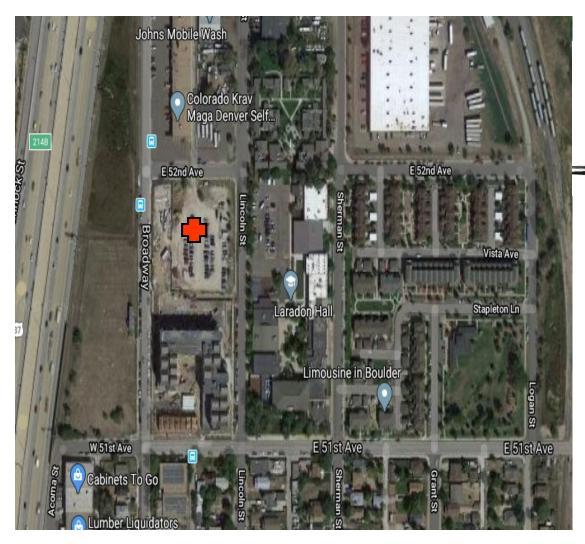


- Preservation and rehabilitation project
- •91 one-bed efficiency apartment housing units.
 - •23 units @ 30% AMI
 - •68 units @ 60% AMI
- •60 year covenant period due to \$3.45M City loan





The Stella- 5190 N. Broadway





- New construction project
- •132 unit apartment housing units.
 - •16 units @ 30% AMI
 - •97 units @ 60% AMI
 - •18 units @ 80% AMI
- •60 year covenant period due to \$3.5M City loan

Avenida del Sol- 5190 N. Broadway

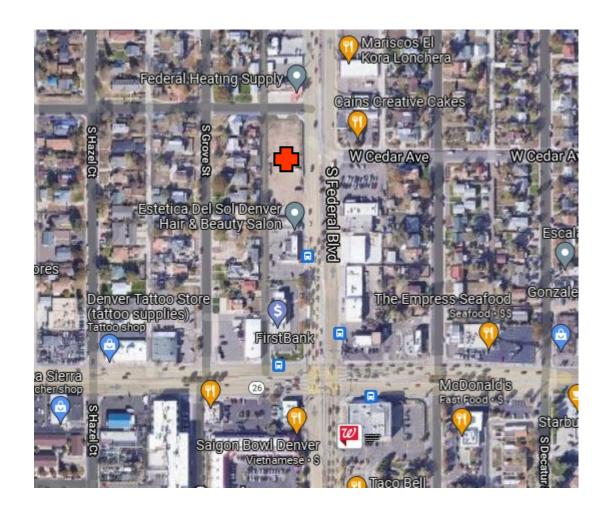




- New construction project
- •80 unit apartment housing units.
 - •4 units @ 30% AMI
 - •18 units @ 40% AMI
 - •37 units @ 60% AMI
 - •20 units @ 80% AMI
- •50 year covenant period due to \$1.4M City loan



Rhonda's Place- 211 S. Federal Blvd.





- New construction project
- •50 unit apartment housing units.
 - •49 units @ 30% AMI
 - 1 manager unit
- •50 year covenant period due to \$1.250M City loan

Various CHFA Projects- Statewide

Project	PAB Allocation Used	# of Units	Type of Units
Copper Peak Apartments Project	\$21,956,795	240	Low income housing units
Northfield at Stapleton Project	\$8,000,000	84	Low income housing units
Renaissance at North Colorado Station Project	\$3,000,000	24	Low income housing units
Westlake Towers Apartments Project	\$5,000,000	50	Low income housing units
13th Avenue II Apartments Project	\$14,000,000	117	Low income housing units
Federally Insured Multi-Family Housing Loan Program Pass-Through Revenue Bonds (Crisman Apartments Project), Series 2016-II	\$10,000,000	114	Low income housing units
Multifamily Note (Manor I and Manor II Apartments Project) Series 2016	\$6,000,000	76	Rehab of low income housing units
Multifamily Revenue Note (Maryel Manor Project) Series 2016	\$2,500,000	50	Low income rental housing units
Multifamily Housing Revenue Bond (Broadway Lofts Project) Series 2016	\$14,000,000	111	Low income housing units
Multifamily Mortgage Revenue Bonds (Centennial Park Apartments Project) Series 2016A & Multifamily Housing Revenue Draw Down Bond (Centennial Park Apartments Project) Series 2016B	\$20,000,000	140	Low income housing units
Multifamily Housing Revenue Note (Congress Park Commons Project), Series 2016	\$3,500,000	32	Low income housing units
Multifamily Housing Revenue Note (Shorter Arms Apartments Project), Series 2016	\$5,000,000	43	Low income housing units
Multi-Family Housing Loan Program Pass-Through Revenue Bonds (Willow Street Residences Project), Series 2016-III	\$5,000,000	80	Rental housing facility
Multifamily Housing Revenue Note (Del Corazon Project), Series 2016	\$13,493,558	197	Rental housing facility
Total	\$131,450,353	1,358	



Various DHA Projects- Citywide

Project	PAB Allocation Used	# of Units	Type of Units
Platte Valley and Gateway North	\$30,000,000	163	Low income housing units
Vida	\$20,000,000	112	Low income housing units
Lowry	\$11,000,000	72	Low income housing units
Mariposa	\$7,500,000	45	Low income housing units
Broadway & Studebaker	\$25,000,000	192	Low income housing units
Total	\$93,500,000	584	



Various MCC Programs- Citywide

MCC Program	PAB Allocation Used	# of MCCs Granted	Program Highlights
2009 MCC Program	\$25,000,000	130	20% credit, no maximum
2012 MCC Program	\$25,000,000	139	30% credit up to \$2,000 maximum
2015 MCC Program	\$37,500,000	165	30% credit up to \$2,000 maximum
2016 MCC Program	\$40,000,000	164	25% credit up to \$2,000 maximum
2017 MCC Program	\$65,000,000	252	25% credit up to \$2,000 maximum
Total	\$192,500,000	990	

