City Attorney's Office

Litigation Section

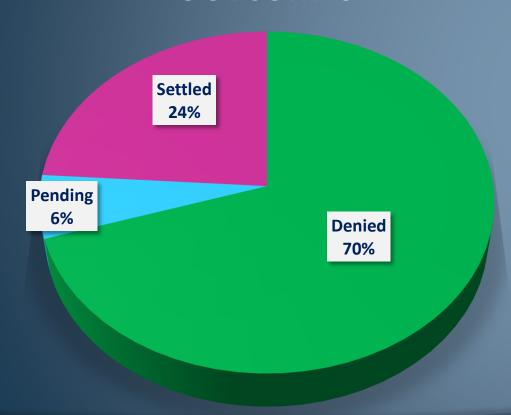
2015 & 2016 STATISTICAL COMPARISONS



Claims

2015 639 Claims (561 New claims filed)

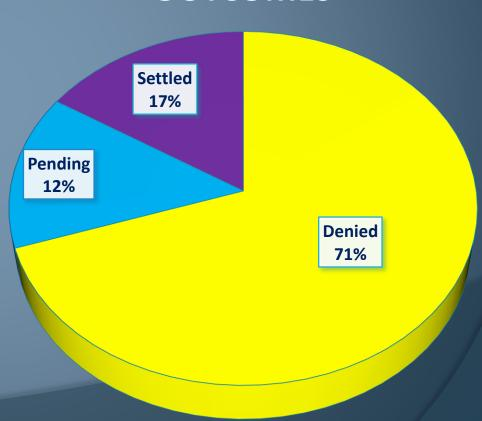
OUTCOMES



2016 **602** Claims

(549 New claims filed)

OUTCOMES



2016 Civil Litigation Lawsuits

Safety

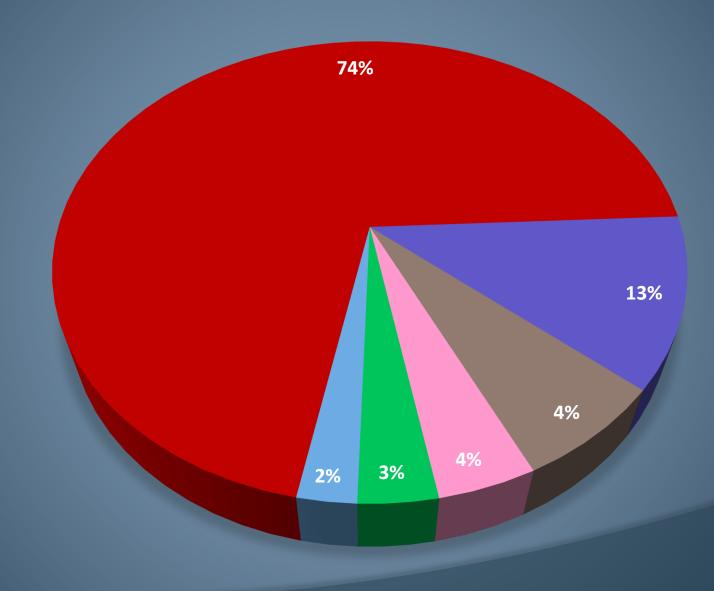
Public Works

■ Denver County Court

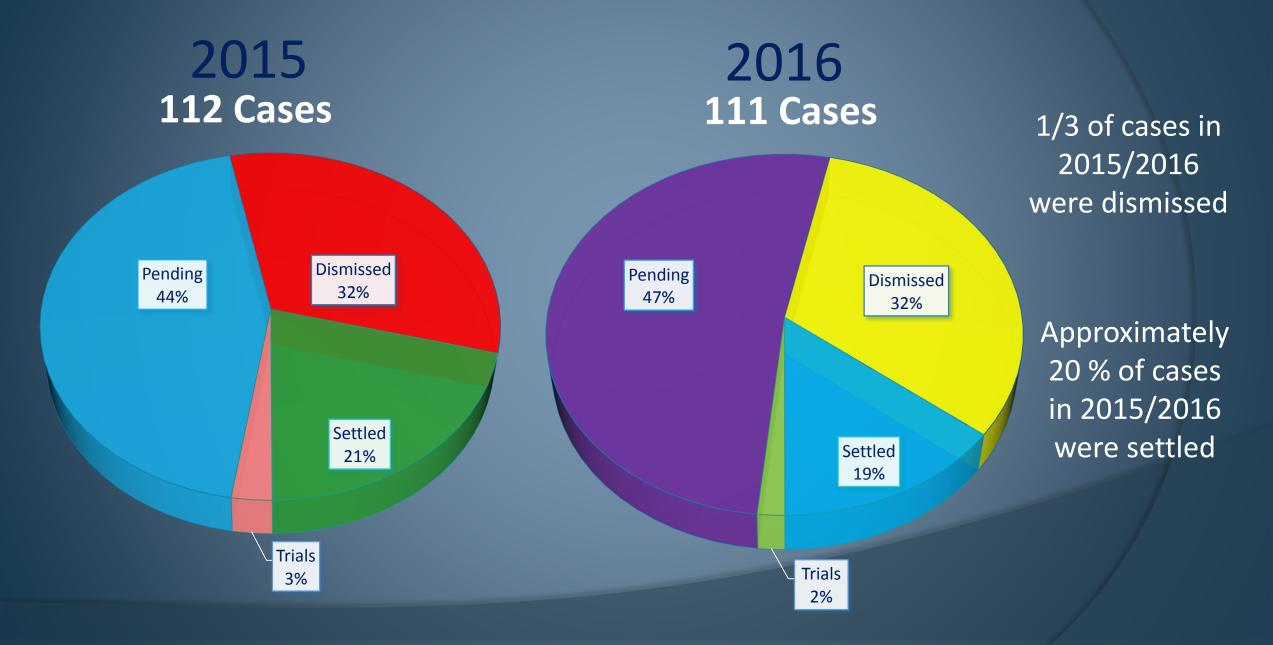
■ Other

Parks & Recreation

■ General Services



2015 & 2016 Lawsuit Outcomes



2015 & 2016 Payouts

2015

\$2,226,516.84 Total Payouts

> Claims \$509,786.84

Lawsuits \$1,716,730.00 2016

\$1,450,804.00

Total Payouts





Safety Breakdown



2015

- 87 of the 112 lawsuits in 2015 were against Safety employees.
 - 29 cases were dismissed
 - 15 cases were settled in 2015 equaling \$1,366,530
 - Two cases were tried
 - 41 cases were pending

2016

- 83 of the 112 lawsuits in 2016 were against Safety employees.
 - 24 cases were dismissed
 - 10 cases were settled in 2016 equaling \$556,250
 - Two case were tried
 - 47 cases were pending

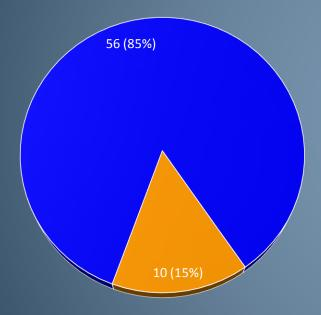
2015 City Comparison

City	Est. Size of City*	Number of Lawsuits	Total Payouts
Denver, CO	683,096	112	\$1,716,730.00
Oakland, CA	419,267	177	\$10,009,000.00
Sacramento, CA	490,712	136	\$1,601,420.00
San Diego, CA	1.356 Million	216	\$9,500,000.00

^{*}United States Census Bureau (2015 Estimates)

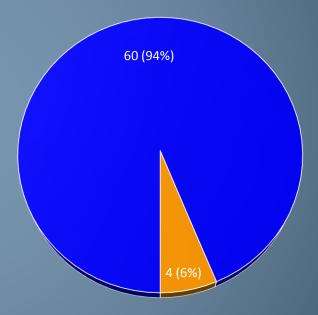
ADMINISTRATIVE APPEAL OUTCOMES – EMPLOYMENT LAW UNIT

2015 103 Appeals Handled (66 Closed)



- Appeals Successfully Closed
- Appeals Closed Unsuccessfully

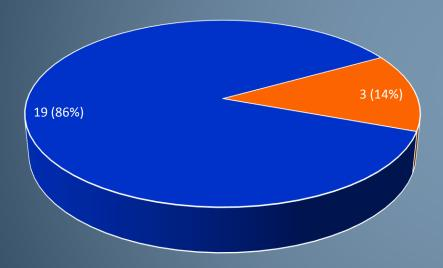
2016 104 Appeals Handled (64 Closed)



- Appeals Successfully Closed
- Appeals Closed Unsuccessfully

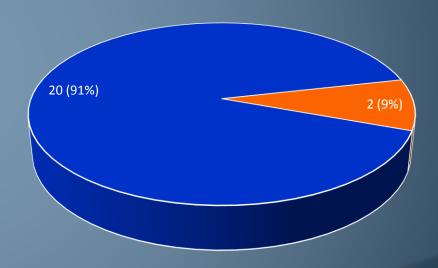
LAWSUIT OUTCOMES – EMPLOYMENT LAW UNIT

2015 55 Cases Handled (22 Closed)



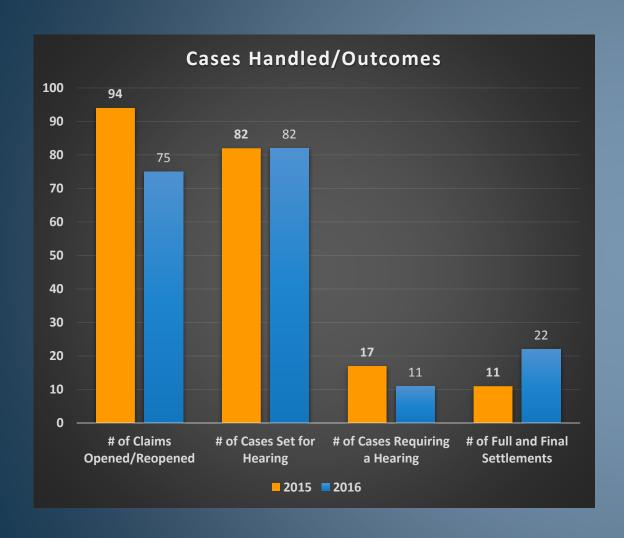
- # of Cases Successfully Closed
- # of Cases Unsuccessfully Closed

2016 54 Cases Handled (22 Closed)



- # of Cases Successfully Closed
- # of Cases Unsuccessfully Closed

Workers' Compensation Unit Workload and Results





Taxpayer Protection Unit Workload and Results

