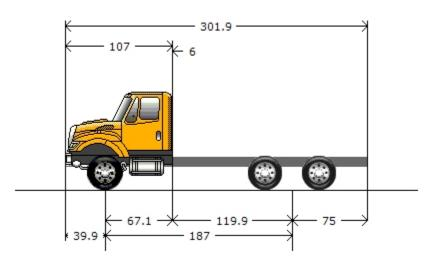
INTERNATIONAL® June 15, 2017

Prepared For: DENVER INTERNATIONAL AIRPORT VICTOR LOVATO 27500 E 80th Ave. Denver, CO 80249-6365 (303)342 - 2885 Reference ID: CDOT #311000478

Presented By: MCCANDLESS TRUCK CENTER LLC Ron Wasinger 16704 EAST 32ND AVENUE **AURORA CO 80011 -**(303)739-9900

Exhibit A



Model Profile 2018 7500 SBA 6X4 (SF637)

Requested GVWR: 54000. Calc. GVWR: 66000 MISSION:

Calc. Geared Speed: 83.6 MPH

Wheelbase: 187.00, CA: 119.90, Axle to Frame: 75.00 **DIMENSION:**

ENGINE, DIESEL: {Navistar N10} EPA 2010, SCR, 350 HP @ 2000 RPM, 1150 lb-ft Torque @ 1200 RPM, 2200

RPM Governed Speed, 350 Peak HP (Max)

TRANSMISSION, AUTOMATIC: {Allison 3000_RDS_P} 5th Generation Controls; Close Ratio, 6-Speed, with Double Overdrive;

On/Off Hwy; Includes Oil Level Sensor, with PTO Provision, Less Retarder, with 80,000-lb GVW

& GCW Max.

CLUTCH: Omit Item (Clutch & Control)

AXLE, FRONT NON-DRIVING: {Meritor MFS-20-133A} Wide Track, I-Beam Type, 20,000-lb Capacity

{Meritor RT-46-164P} Single Reduction, Standard Width, 46,000-lb Capacity, with Lube Pump, **AXLE, REAR, TANDEM:**

Driver Controlled Locking Differential in Forward-Rear and Rear-Rear Axle, 200 Wheel Ends Gear

Ratio: 4.89

CAB: Conventional

TIRE. FRONT: (2) 425/65R22.5 Load Range L XZY-3 (MICHELIN), 465 rev/mile, 65 MPH, All-Position (8) 11R22.5 Load Range H XDE M/S (MICHELIN), 497 rev/mile, 75 MPH, Drive TIRE, REAR:

SUSPENSION, REAR, TANDEM: {Hendrickson HMX-460-54} Walking Beam Type 54" Axle Spacing; 46,000-lb Capacity, with

Rubber End Bushings, Transverse Torque Rods, Less Shock Absorbers

PAINT: Cab schematic 100GN

Location 1: 4017, Dark Safety Yellow (Prem)

Chassis schematic N/A

Description

Base Chassis, Model 7500 SBA 6X4 with 187.00 Wheelbase, 119.90 CA, and 75.00 Axle to Frame.

FRAME RAILS Heat Treated Alloy Steel (120,000 PSI Yield); 10.866" x 3.622" x 0.433" (276.0mm x 92.0mm x 11.1mm); 456.0" (11582mm) Maximum OAL

BUMPER, FRONT Steel, Swept Back

Includes

: BUMPER, FRONT Powder Coated Gray (Argent) Color

FRAME EXTENSION, FRONT Integral; 20" In Front of Grille

CROSSMEMBER, FRONT for Hydraulic Pump, Mounting Flange to Accommodate Pump

WHEELBASE RANGE 169" (430cm) Through and Including 219" (555cm)

AXLE, FRONT NON-DRIVING {Meritor MFS-20-133A} Wide Track, I-Beam Type, 20,000-lb Capacity

Notes

: The following features should be considered when calculating Front GAWR: Front Axles; Front Suspension; Brake System; Brakes, Front Air Cam; Wheels; Tires.

SHOCK ABSORBERS, FRONT

SPRINGS, FRONT AUXILIARY Rubber

SUSPENSION, FRONT, SPRING Multileaf, Shackle Type, Single Stage Spring; 20,000-lb Capacity; Less Shock Absorbers

Includes

: SPRING PINS Rubber Bushings, Maintenance-Free

Notes

: The following features should be considered when calculating Front GAWR: Front Axles; Front Suspension; Brake System; Brakes, Front Air Cam; Wheels; Tires.

BRAKE SYSTEM, AIR Dual System for Straight Truck Applications

Includes

- : BRAKE LINES Color and Size Coded Nylon
- : DRAIN VALVE Twist-Type
- : GAUGE, AIR PRESSURE (2) Air 1 and Air 2 Gauges; Located in Instrument Cluster
- : PARKING BRAKE CONTROL Yellow Knob, Located on Instrument Panel
- : PARKING BRAKE VALVE For Truck
- : QUICK RELEASE VALVE On Rear Axle for Spring Brake Release: 1 for 4x2, 2 for 6x4
- : SLACK ADJUSTERS, FRONT Automatic
- : SLACK ADJUSTERS, REAR Automatic
- : SPRING BRAKE MODULATOR VALVE R-7 for 4x2, SR-7 with relay valve for 6x4/8x6

Notes

: Rear Axle is Limited to 46,000-lb GAWR with Code 04091 BRAKE SYSTEM, AIR and Standard Rear Air Cam Brakes Regardless of Axle /Suspension Ordered.

BRAKES, FRONT, AIR CAM 16.5" x 6", Includes 24 Sqln Long Stroke Brake Chambers

Notes

: The following features should be considered when calculating Front GAWR: Front Axles; Front Suspension; Brake System; Brakes, Front Air Cam; Wheels; Tires.

DRAIN VALVE (Bendix DV-2) Automatic, with Heater, for Air Tank

Includes

: DRAIN VALVE Mounted in Wet Tank

AIR BRAKE ABS {Bendix AntiLock Brake System} Full Vehicle Wheel Control System (4-Channel) with Automatic Traction Control

AIR DRYER (Bendix AD-IP) with Heater

Description

Includes

: AIR DRYER LOCATION Inside Left Rail, Back of Cab

BRAKE CHAMBERS, REAR AXLE {Bendix EverSure} 30/30 Spring Brake

BRAKE CHAMBERS, FRONT AXLE (Bendix) 24 SqIn

SLACK ADJUSTERS, FRONT (Haldex) Automatic

SLACK ADJUSTERS, REAR {Haldex} Automatic

BRAKES, REAR, AIR CAM S-Cam; 16.5" x 7.0"; Includes 30/30 Sq.In. Long Stroke Brake Chamber and Spring Actuated Parking Brake

Notes

: The following features should be considered when calculating Rear GAWR: Rear Axles; Rear Suspension; Brake System; Brakes, Rear Axles; Rear Axles; Rear Suspension; Brake System; Brakes, Rear Axles; Rear Axles; Rear Suspension; Brake System; Brakes, Rear Axles; Rear Axles; Rear Suspension; Brake System; Brakes, Rear Axles; Rear Axles; Rear Suspension; Brake System; Brakes, Rear Axles; R

AIR COMPRESSOR (Bendix Tu-Flo 550) 13.2 CFM Capacity

BRAKE CHAMBERS, SPRING on Rear/Rear Axle Located Inside Rear Tire Envelope (Meets Asphalt Spreader/Paver Clearance Requirements)

STEERING COLUMN Tilting and Telescoping

STEERING WHEEL 2-Spoke, 18" Dia., Black

STEERING GEAR (2) (Sheppard M100/M80) Dual Power

EXHAUST SYSTEM Switchback Horizontal Aftertreatment Device, Frame Mounted Right Side Under Cab; Includes Single Vertical Tail Pipe, Frame Mounted Right Side Back of Cab

TAIL PIPE (1) Turnback Type, Bright, for Single Exhaust

SWITCH, FOR EXHAUST 2 Position, Lighted & Latching, On/Off Type, Mounted in IP, Inhibits Diesel Particulate Filter Regeneration as Long as Switch is in On Position

ELECTRICAL SYSTEM 12-Volt, Standard Equipment

Includes

- : DATA LINK CONNECTOR For Vehicle Programming and Diagnostics In Cab
- : HAZARD SWITCH Push On/Push Off, Located on Top of Steering Column Cover
- : HEADLIGHT DIMMER SWITCH Integral with Turn Signal Lever
- : HEADLIGHTS (2) Sealed Beam, Round, with Chrome Plated Bezels
- : JUMP START STUD Located on Positive Terminal of Outermost Battery
- : PARKING LIGHT Integral with Front Turn Signal and Rear Tail Light
- : STARTER SWITCH Electric, Key Operated
- : STOP, TURN, TAIL & B/U LIGHTS Dual, Rear, Combination with Reflector
- : TURN SIGNAL SWITCH Self-Cancelling for Trucks, Manual Cancelling for Tractors, with Lane Change Feature
- : WINDSHIELD WIPER SWITCH 2-Speed with Wash and Intermittent Feature (5 Pre-Set Delays), Integral with Turn Signal Lever
- : WINDSHIELD WIPERS Single Motor, Electric, Cowl Mounted
- : WIRING, CHASSIS Color Coded and Continuously Numbered

POWER SOURCE Cigar Type Receptacle without Plug and Cord

ALTERNATOR {Leece-Neville AVI160P2013} Brush Type; 12 Volt 160 Amp. Capacity, Pad Mount, with Remote Sense

BODY BUILDER WIRING Back of Standard Cab at Left Frame or Under Extended or Crew Cab at Left Frame; Includes Sealed Connectors for Tail/Amber Turn/Marker/ Backup/Accessory Power/Ground and Sealed Connector for Stop/Turn

BATTERY SYSTEM (International) Maintenance-Free, (3) 12-Volt 1950CCA Total

RADIO AM/FM/WB/Clock/Bluetooth/USB Input/3MM Auxiliary Input, MP3, Apple Device Play & Control, Bluetooth for Phone & Music, with Multiple Speakers

AUXILIARY HARNESS 3.0' for Auxiliary Front Head Lights and Turn Signals for Front Plow Applications

Description

HORN, ELECTRIC Disc Style

BATTERY BOX Steel with Plastic Cover, 18" Wide, 2, 3, or 4 Battery Capacity, Mounted Left Side Back of Cab

JUMP START STUD Remote Mounted

Includes

: JUMP START STUD Mounted to Battery Box

HORN, AIR Black, Single Trumpet, Air Solenoid Operated

BACK-UP ALARM (Preco 1059) Electronic; Solid State, Dual Function, 112 dBA

WINDSHIELD WIPER SPD CONTROL Force Wipers to Slowest Intermittent Speed When Park Brake Set and Wipers Left on for a Predetermined Time

SWITCH, TOGGLE, FOR WORK LIGHT Lighted; on Instrument Panel and Wiring Effects for Customer Furnished Back of Cab Light

HEADLIGHTS Long Life Halogen; for Two Light System

RUNNING LIGHT (2) Daytime

CLEARANCE/MARKER LIGHTS (5) {Truck Lite} Amber LED Lights, Flush Mounted on Cab or Sunshade

TEST EXTERIOR LIGHTS Pre-Trip Inspection will Cycle all Exterior Lamps Except Back-up Lights

HEADLIGHTS ON W/WIPERS Headlights Will Automatically Turn on if Windshield Wipers are turned on

STARTING MOTOR {Delco Remy 38MT Type 300} 12 Volt; less Thermal Over-Crank Protection

INDICATOR, LOW COOLANT LEVEL with Audible Alarm

ALARM, PARKING BRAKE Electric Horn Sounds in Repetitive Manner When Vehicle Park Brake is "NOT" Set, with Ignition "OFF" and any Door Opened

CIRCUIT BREAKERS Manual-Reset (Main Panel) SAE Type III with Trip Indicators, Replaces All Fuses

TURN SIGNALS, FRONT Includes LED Side Turn Lights Mounted on Fender

BATTERY DISCONNECT SWITCH 300 Amp; Cab Mounted, Disconnects Charging Circuits; Locks with Padlock

FENDER EXTENSIONS Rubber

INSULATION, UNDER HOOD for Sound Abatement

GRILLE Stationary, Chrome

INSULATION, SPLASH PANELS for Sound Abatement

BUG SCREEN Mounted Behind Grille

FRONT END Tilting, Fiberglass, with Three Piece Construction; for WorkStar

PAINT SCHEMATIC, PT-1 Single Color, Design 100

Includes

: PAINT SCHEMATIC ID LETTERS "GN"

PAINT TYPE Base Coat/Clear Coat, 1-2 Tone

PAINT CLASS Premium Color

PROMOTIONAL PACKAGE Government and Municipal Silver Package; Two Year Limited Subscription of On-Command Service Information (Formerly Fleet ISIS), and On-Command Parts Information (Formerly Fleet Parts Catalog), Requires Specific Feature Combinations

4

MUD FLAPS, FRONT WHEELS (2) Rubber, Behind Front Wheels, Mounted on Fender Extension, for Tire Size 425/445

CLUTCH Omit Item (Clutch & Control)

Description

ANTI-FREEZE Red, Extended Life Coolant; To -40 Degrees F/ -40 Degrees C, Freeze Protection

PTO EFFECTS, ENGINE FRONT Less PTO Unit, Includes Adapter Plate on Engine Front Mounted

BLOCK HEATER, ENGINE (Phillips) 120V/1250W

Includes

: BLOCK HEATER SOCKET Receptacle Type; Mounted below Drivers Door

ENGINE, DIESEL {Navistar N10} EPA 2010, SCR, 350 HP @ 2000 RPM, 1150 lb-ft Torque @ 1200 RPM, 2200 RPM Governed Speed, 350 Peak HP (Max)

Includes

- : AIR COMPRESSOR AIR SUPPLY LINE Naturally-Aspirated (Air Brake Chassis Only)
- : COLD STARTING EQUIPMENT Intake Manifold Electric Grid Heater with Engine ECM Control
- : CRUISE CONTROL Electronic; Controls Integral to Steering Wheel
- : ENGINE OIL DRAIN PLUG Magnetic
- : ENGINE SHUTDOWN Electric, Key Operated
- : FUEL FILTER Included with Fuel/Water Separator
- : GOVERNOR Electronic
- : OIL FILTER, ENGINE Spin-On Type
- : WET TYPE CYLINDER SLEEVES

FAN DRIVE {Horton Drivemaster Polar Extreme} Direct Drive Type, Two Speed, with Residual Torque Device for Disengaged Fan Speed

Includes

: FAN Nylon

RADIATOR Aluminum, Cross Flow, Series System; 1228 Sqln Core and 648 Sqln Charge Air Cooler

AIR CLEANER Dual Element, with Integral Snow Valve and In-Cab Control

Includes

: GAUGE, AIR CLEANER RESTRICTION Air Cleaner Mounted

FEDERAL EMISSIONS (Navistar N9 & N10) EPA, OBD and GHG Certified for Calendar Year 2017

THROTTLE, HAND CONTROL Engine Speed Control; Electronic, Stationary, Variable Speed; Mounted on Steering Wheel

ENGINE CONTROL, REMOTE MOUNTED Provision for; Includes Wiring for Body Builder Installation of PTO Controls; with Ignition Switch Control for MaxxForce and Navistar post 2007 Emissions Electronic Engines

EMISSION COMPLIANCE Federal, Does Not Comply with California Clean Air Idle Regulations

TRANSMISSION, AUTOMATIC {Allison 3000_RDS_P} 5th Generation Controls; Close Ratio, 6-Speed, with Double Overdrive; On/Off Hwy; Includes Oil Level Sensor, with PTO Provision, Less Retarder, with 80,000-lb GVW & GCW Max.

OIL COOLER, AUTO TRANSMISSION (Modine) Water to Oil Type

TRANSMISSION SHIFT CONTROL (Allison) Push-Button Type; for Allison 3000 & 4000 Series Transmission

TRANSMISSION OIL Synthetic; 29 thru 42 Pints

ALLISON SPARE INPUT/OUTPUT for Rugged Duty Series (RDS); General Purpose Trucks, Construction

TRANSMISSION TCM LOCATION Located Inside Cab

SHIFT CONTROL PARAMETERS Allison 3000 or 4000 Series Transmissions, 5th Generation Controls, Performance Programming

PTO LOCATION Left Side of Transmission

AXLE, REAR, TANDEM {Meritor RT-46-164P} Single Reduction, Standard Width, 46,000-lb Capacity, with Lube Pump, Driver Controlled Locking Differential in Forward-Rear and Rear-Rear Axle, 200 Wheel Ends. Gear Ratio: 4.89

Includes

: POWER DIVIDER LOCK Electric over Air Operated, Cab Control with Indicator Light

Description

: REAR AXLE DRAIN PLUG (2) Magnetic, For Tandem Rear Axle

Notes

- : The following features should be considered when calculating Rear GAWR: Rear Axles; Rear Suspension; Brake System; Brakes, Rear Axles; Rear Axles; Rear Suspension; Brake System; Brakes, Rear Axles; Rear Axles; Rear Suspension; Brake System; Brakes, Rear Axles; Rear Axles; Rear Suspension; Brake System; Brakes, Rear Axles; Rear Axles; Rear Suspension; Brake System; Brakes, Rear Axles; Rear Axles; Rear Axles; Rear Suspension; Brake System; Brakes, Rear Axles; R
- : When Specifying Axle Ratio, Check Performance Guidelines and TCAPE for Startability and Performance

SUSPENSION, REAR, TANDEM {Hendrickson HMX-460-54} Walking Beam Type 54" Axle Spacing; 46,000-lb Capacity, with Rubber End Bushings, Transverse Torque Rods, Less Shock Absorbers

Includes

: CROSSMEMBER, SUSPENSION Stamped Steel Double Dogbone

Notes

: The following features should be considered when calculating Rear GAWR: Rear Axles; Rear Suspension; Brake System; Brakes, Rear Axles; Rear Suspension; Brake System; Brakes, Rear Axles; Rear Suspension; Brake System; Brakes, Rear Axles; Rear Axles; Rear Suspension; Brake System; Brakes, Rear Axles; Rear Axles; Rear Axles; Rear Suspension; Brake System; Brakes, Rear Axles; Rear Axles; Rear Suspension; Brake System; Brakes, Rear Axles; Rear Axles

SUSPENSION/REAR-AXLE IDENTITY for Meritor Tandem Rear Axles with Bar-Pin Beam Attachment Type Suspensions

SHOCK ABSORBERS, REAR (4) for Hendrickson HMX Suspension Only, Mounted from Frame to Beam

AXLE, REAR, LUBE (EmGard FE-75W-90) Synthetic Oil; 65 thru 89.99 Pints

DEF TANK 9.5 U.S. Gal. 35.9L Capacity, Frame Mounted Outside Left Rail, Under Cab

FUEL/WATER SEPARATOR with Thermostatic Fuel Temperature Controlled Electric Heater, and Filter Restriction/Change Indicator, Includes Standard Equipment Water-in-Fuel Sensor

FUEL TANK Top Draw; Non-Polished Aluminum, 26" Diam., 80 U.S. Gal., 302 L Capacity Mounted Left Side, Under Cab

CAB Conventional

Includes

- : ARM REST (2) Molded Plastic; One Each Door
- : COAT HOOK, CAB Located on Rear Wall, Centered Above Rear Window
- : CUP HOLDERS Two Cup Holders, Located in Lower Center of Instrument Panel
- : DOME LIGHT, CAB Rectangular, Door Activated and Push On-Off at Light Lens, Timed Theater Dimming, Integral to Console, Center Mounted
- : GLASS, ALL WINDOWS Tinted
- : GRAB HANDLE, CAB INTERIOR (1) "A" Pillar Mounted, Passenger Side
- : GRAB HANDLE, CAB INTERIOR (2) Front of "B" Pillar Mounted, One Each Side
- : INTERIOR SHEET METAL Upper Door (Above Window Ledge) Painted Exterior Color
- : STEP (4) Two Steps Per Door

GRAB HANDLE, CAB INTERIOR (2) Safety Yellow

GAUGE CLUSTER English with English Electronic Speedometer

Includes

- : GAUGE CLUSTER (6) Engine Oil Pressure (Electronic), Water Temperature (Electronic), Fuel (Electronic), Tachometer (Electronic), Voltmeter, Washer Fluid Level
- : ODOMETER DISPLAY, Miles, Trip Miles, Engine Hours, Trip Hours, Fault Code Readout
- : WARNING SYSTEM Low Fuel, Low Oil Pressure, High Engine Coolant Temp, and Low Battery Voltage (Visual and Audible)

GAUGE, OIL TEMP, AUTO TRANS, for Allison Transmission

GAUGE, OIL TEMP, REAR AXLE

IP CLUSTER DISPLAY On Board Diagnostics Display of Fault Codes in Gauge Cluster

GAUGE, DEF FLUID LEVEL

SEAT, DRIVER {National 2000} Air Suspension, High Back with Integral Headrest, Cloth, Isolator, 1 Chamber Lumbar, 2 Position Front Cushion Adjust, -3 to +14 Degree Back Angle Adjust

INTERNATIONAL®

Vehicle Specifications 2018 7500 SBA 6X4 (SF637)

June 15, 2017

Description

Includes

: SEAT BELT 3-Point, Lap and Shoulder Belt Type

MIRROR, CONVEX, LOOK DOWN {Lang Mekra} Right Side; 6" x 10 1/4", with Bright Finish

MIRRORS (2) {Lang Mekra} Styled; Rectangular, Power Both Sides, Thermostatically Controlled Heated Heads, Clearance Lights LED, Bright Finish Heads & Brackets, Breakaway Type, 7.09" x 15.75" & Integral Convex Both Sides, 102" Inside Spacing

GRAB HANDLE Chrome; Towel Bar Type with Anti-Slip Rubber Inserts; for Cab Entry Mounted Left Side Only at "B" Pillar

SEAT, PASSENGER (National) Non Suspension, High Back, Fixed Back, Integral Headrest, Cloth

SEAT BELT All Orange; 1 to 3

AIR CONDITIONER (Blend-Air) with Integral Heater & Defroster

Includes

- : HEATER HOSES Premium
- : HOSE CLAMPS, HEATER HOSE Mubea Constant Tension Clamps
- : REFRIGERANT Hydrofluorocarbon HFC-134A

INSTRUMENT PANEL Center Section, Ergonomic Panel

WINDOW, POWER (2) and Power Door Locks, Left and Right Doors, Includes Express Down Feature

HVAC FRESH AIR FILTER

CAB INTERIOR TRIM Premium

Includes

- : "A" PILLAR COVER Molded Plastic
- : CAB INTERIOR TRIM PANELS Cloth Covered Molded Plastic, Full Height; All Exposed Interior Sheet Metal is Covered Except for the Following: with a Two-Man Passenger Seat or with a Full Bench Seat the Back Panel is Completely Void of Covering
- : CAB SOUND INSULATION Includes Dash and Engine Cover Insulators
- : CAB. INTERIOR TRIM. CLOSEOUT Lower Dash Closeout Panel: Molded Plastic: Under Instrument Panel Driver Side
- : CONSOLE, OVERHEAD Molded Plastic; With Dual Storage Pockets with Retainer Nets, CB Radio Pocket, Speakers, and Reading Lights
- : COURTESY LIGHT (2) Mounted In Front Map Pocket Left and Right Side
- : DOOR TRIM PANELS with Cloth Insert on Bolster Driver and Passenger Doors
- : FLOOR COVERING Rubber, Black
- : GAUGE, TEMPERATURE, AMBIENT Includes Wiring and Sensor With Display Unit Mounted in Cluster
- : HEADLINER Soft Padded Cloth
- : INSTRUMENT PANEL TRIM Molded Plastic with Black Center Section
- : STORAGE POCKET, DOOR (2) Molded Plastic (Carpet Texture), Full-Length; Driver and Passenger Doors
- : SUN VISOR (3) Padded Vinyl: 2 Moveable (Front-to-Side) Primary Visors, Driver Side with Vanity Mirror and Toll Ticket Strap, plus 1 Auxiliary Visor (Front Only), Driver Side

CAB REAR SUSPENSION Air Bag Type

WINDSHIELD WIPER BLADES Snow Type

WHEELS, FRONT (Accuride 29807) DISC; 22.5x12.25 Rims, Powder Coat Steel, 5-Hand Hole, 10-Stud, 285.75mm BC, Hub-Piloted, Flanged Nut, with Steel Hubs, Offset 5.37"

WHEELS, REAR {Accuride 28828} DUAL DISC; 22.5x8.25 Rims, Powder Coat Steel, 2-Hand Hole, 10-Stud, 285.75mm BC, Hub-Piloted, Flanged Nut, with .472" Thick Increased Capacity Disc and with Steel Hubs

BDY INTG, REMOTE POWER MODULE Mounted Inside Cab behind Driver Seat; Up to 6 Outputs & 6 Inputs, Max. 20 amp. per Channel, Max. 80 amp Total (Includes 1 Switch Pack with Latched Switches)

BDY INTG, PTO ACCOMMODATION for Electric over Hydraulic PTO, Does Not Include Solenoids, with Latched Switch Mounted on Dash Includes Audible Alarm and Indicator Light in Gauge Cluster (Requires 1 Remote Power Module input & 1 output)

- (8) TIRE, REAR 11R22.5 Load Range H XDE M/S (MICHELIN), 497 rev/mile, 75 MPH, Drive
- (2) TIRE, FRONT 425/65R22.5 Load Range L XZY-3 (MICHELIN), 465 rev/mile, 65 MPH, All-Position

INTERNATIONAL®

Vehicle Specifications 2018 7500 SBA 6X4 (SF637)

June 15, 2017

Description

Cab schematic 100GN

Location 1: 4017, Dark Safety Yellow (Prem)

Chassis schematic N/A

Services Section:

WARRANTY Standard for Paystar 5000, and Workstar 7500/7600, Effective with Vehicles Built January 2, 2015 or Later, CTS-2003Z

SERVICES, TOWING {Navistar} Service Call to 36-Month/Unlimited Mileage to the Nearest Navistar Dealer for Navistar Warrantable Failure as Contract Defined; Includes Engine Failure if Supplier Declines Tow Coverage & ESC Supplied thru Navistar; \$550 (USA) Maximum Benefit per Incident

RAW MATERIALS SURCHARGE: HDD

Financial Summary 2018 7500 SBA 6X4 (SF637)

(US DOLLAR)

	<u>Price</u>
	\$151,556.00
	\$1,150.00
	\$3,200.00
\$2,200.00	
	\$2,200.00
	\$158,106.00
	(\$46,183.00)
	\$111,923.00
	\$111,923.00
	\$111,923.00
	\$111,923.00
	\$2,200.00

Thank you for the opportunity to offer our quotation for your equipment needs. We look forward to your acceptance of this proposal. All prices are firm for thirty days from the date of this quotation. Prices are subject to revision after this date. Payment terms are C.O.D. No credit card payments will be accepted.

Pricing may be subject to federal, state, local taxes and surcharges at time of invoicing.

Despite all efforts by McCandless Truck Center LLC to meet delivery dates, certain contingencies which cannot be foreseen or guarded against may cause delays in production and delivery. Customer agrees that McCandless Truck Center, LLC shall not be held liable for any damages for delays in delivery.

Approved by Seller:	Accepted by Purchaser:
Official Title and Date	Firm or Business Name
Authorized Signature	Authorized Signature and Date
This proposal is not binding upon the seller without Seller's Authorized Signature	
	Official Title and Date

The TOPS FET calculation is an estimate for reference purposes only. The seller or retailer is responsible for calculating and reporting/paying appropriate FET to the IRS.

9

INTERNATIONAL® June 15, 2017

Prepared For:

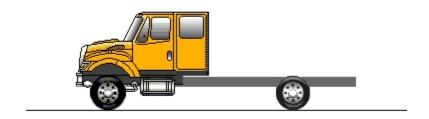
DENVER INTERNATIONAL AIRPORT

VICTOR LOVATO 27500 E 80th Ave. Denver, CO 80249-6365 (303)342 - 2885

Reference ID: CDOT #311000483

Presented By:
MCCANDLESS TRUCK CENTER LLC
Ron Wasinger
16704 EAST 32ND AVENUE
AURORA CO 80011 (303)739-9900

EXHIBIT B



Model Profile 2018 7400 SFA 4X2 (SA525)

MISSION: Requested GVWR: 33000. Calc. GVWR: 35000

DIMENSION: Wheelbase: 185.00, CA: 84.00, Axle to Frame: 63.00

ENGINE, DIESEL: {Navistar N9} EPA 2010, SCR, 300 HP @ 2000 RPM, 860 lb-ft Torque @ 1200 RPM, 2200 RPM

Governed Speed, 300 Peak HP (MAX)

Calc. Geared Speed: 84.6 MPH

TRANSMISSION, AUTOMATIC: {Allison 3500_RDS_P} 5th Generation Controls; Wide Ratio, 6-Speed, with Double Overdrive; On/

Off Hwy; Includes Oil Level Sensor, with PTO Provision, Less Retarder, with 80,000-lb GVW &

GCW Max.

CLUTCH: Omit Item (Clutch & Control)

AXLE, FRONT NON-DRIVING: {Meritor MFS-12-143A} Wide Track, I-Beam Type, 12,000-lb Capacity

AXLE, REAR, SINGLE: {Meritor RS-23-160} Single Reduction, 23,000-lb Capacity, Driver Controlled Locking Differential,

200 Wheel Ends Gear Ratio: 4.89

CAB: Extended Conventional

TIRE, FRONT: (2) 11R22.5 Load Range G HSR2 (CONTINENTAL), 498 rev/mile, 75 MPH, All-Position TIRE, REAR: (4) 11R22.5 Load Range G HDR2 (CONTINENTAL), 491 rev/mile, 75 MPH, Drive

SUSPENSION, RR, SPRING, SINGLE: Vari-Rate; 23,500-lb Capacity PAINT: Cab schematic 100GM

Location 1: 4017, Dark Safety Yellow (Prem)

1

Chassis schematic N/A

INTERNATIONAL®

Vehicle Specifications 2018 7400 SFA 4X2 (SA525)

June 15, 2017

Description

Base Chassis, Model 7400 SFA 4X2 with 185.00 Wheelbase, 84.00 CA, and 63.00 Axle to Frame.

TOW HOOK, FRONT (2) Frame Mounted

FRAME RAILS Heat Treated Alloy Steel (120,000 PSI Yield); 10.250" x 3.610" x 0.375" (260.4mm x 91.7mm x 9.5mm); 456.0" (11582mm) Maximum OAL

BUMPER, FRONT Steel, Swept Back

Includes

: BUMPER, FRONT Powder Coated Gray (Argent) Color

WHEELBASE RANGE 146" (370cm) Through and Including 195" (495cm)

AXLE, FRONT NON-DRIVING {Meritor MFS-12-143A} Wide Track, I-Beam Type, 12,000-lb Capacity

Notes

: The following features should be considered when calculating Front GAWR: Front Axles; Front Suspension; Brake System; Brakes, Front Air Cam; Wheels; Tires.

SPRINGS, FRONT AUXILIARY Rubber

SUSPENSION, FRONT, SPRING Parabolic, Taper Leaf; 12,000-lb Capacity; with Shock Absorbers

Includes

: SPRING PINS Rubber Bushings, Maintenance-Free

Notes

: The following features should be considered when calculating Front GAWR: Front Axles; Front Suspension; Brake System; Brakes, Front Air Cam; Wheels; Tires.

BRAKE SYSTEM, AIR Dual System for Straight Truck Applications

Includes

- : BRAKE LINES Color and Size Coded Nylon
- : DRAIN VALVE Twist-Type
- : GAUGE, AIR PRESSURE (2) Air 1 and Air 2 Gauges; Located in Instrument Cluster
- : PARKING BRAKE CONTROL Yellow Knob, Located on Instrument Panel
- : PARKING BRAKE VALVE For Truck
- : QUICK RELEASE VALVE On Rear Axle for Spring Brake Release: 1 for 4x2, 2 for 6x4
- : SLACK ADJUSTERS, FRONT Automatic
- : SLACK ADJUSTERS, REAR Automatic
- : SPRING BRAKE MODULATOR VALVE R-7 for 4x2, SR-7 with relay valve for 6x4/8x6

<u>Notes</u>

: Rear Axle is Limited to 23,000-lb GAWR with Code 04091 BRAKE SYSTEM, AIR and Standard Rear Air Cam Brakes Regardless of Axle/Suspension Ordered

TRAILER CONNECTIONS Four-Wheel, with Hand Control Valve and Tractor Protection Valve, for Straight Truck

DRAIN VALVE {Bendix DV-2} Automatic, with Heater, for Air Tank

Includes

: DRAIN VALVE Mounted in Wet Tank

AIR BRAKE ABS {Bendix AntiLock Brake System} Full Vehicle Wheel Control System (4-Channel) with Automatic Traction Control

AIR DRYER (Bendix AD-IP) with Heater

Includes

: AIR DRYER LOCATION Inside Left Rail, Back of Cab

BRAKE CHAMBERS, FRONT AXLE (Bendix) 20 SqIn

BRAKE CHAMBERS, REAR AXLE {Bendix EverSure} 30/30 Spring Brake

Description

BRAKES, FRONT, AIR CAM S-Cam; 16.5" x 5.0"; Includes 20 Sq. In. Long Stroke Brake Chambers

Notes

: The following features should be considered when calculating Front GAWR: Front Axles; Front Suspension; Brake System; Brakes, Front Air Cam; Wheels; Tires.

BRAKES, REAR, AIR CAM S-Cam; 16.5" x 7.0"; Includes 30/30 Sq.In. Long Stroke Brake Chamber and Spring Actuated Parking Brake

Notes

: The following features should be considered when calculating Rear GAWR: Rear Axles; Rear Suspension; Brake System; Brakes, Rear Air Cam; Brake Shoes, Rear; Special Rating, GAWR; Wheels; Tires.

AIR COMPRESSOR (Bendix Tu-Flo 550) 13.2 CFM Capacity

STEERING COLUMN Tilting

STEERING WHEEL 2-Spoke, 18" Dia., Black

STEERING GEAR (Sheppard M100) Power

EXHAUST SYSTEM Switchback Horizontal Aftertreatment Device, Frame Mounted Right Side Under Cab; Includes Single Vertical Tail Pipe, Frame Mounted Right Side Back of Cab

ELECTRICAL SYSTEM 12-Volt, Standard Equipment

Includes

- : DATA LINK CONNECTOR For Vehicle Programming and Diagnostics In Cab
- : HAZARD SWITCH Push On/Push Off, Located on Top of Steering Column Cover
- : HEADLIGHT DIMMER SWITCH Integral with Turn Signal Lever
- : HEADLIGHTS (2) Sealed Beam, Round, with Chrome Plated Bezels
- : JUMP START STUD Located on Positive Terminal of Outermost Battery
- : PARKING LIGHT Integral with Front Turn Signal and Rear Tail Light
- : STARTER SWITCH Electric, Key Operated
- : STOP, TURN, TAIL & B/U LIGHTS Dual, Rear, Combination with Reflector
- : TURN SIGNAL SWITCH Self-Cancelling for Trucks, Manual Cancelling for Tractors, with Lane Change Feature
- : WINDSHIELD WIPER SWITCH 2-Speed with Wash and Intermittent Feature (5 Pre-Set Delays), Integral with Turn Signal Lever
- : WINDSHIELD WIPERS Single Motor, Electric, Cowl Mounted
- : WIRING, CHASSIS Color Coded and Continuously Numbered

HORN, ELECTRIC (2) Disc Style

POWER SOURCE Cigar Type Receptacle without Plug and Cord

ALTERNATOR (Bosch LH160) Brush Type, 12 Volt 160 Amp. Capacity, Pad Mount

BODY BUILDER WIRING Back of Standard Cab at Left Frame or Under Extended or Crew Cab at Left Frame; Includes Sealed Connectors for Tail/Amber Turn/Marker/ Backup/Accessory Power/Ground and Sealed Connector for Stop/Turn

BATTERY SYSTEM {International} Maintenance-Free, (3) 12-Volt 1950CCA Total

TAIL LIGHT WIRING MODIFIED Includes: Wiring for Standard Lt & Rt Tail Lights; Separate 8.0' of Extra Cable Wiring for Lt & Rt Body Mounted Tail Lights

RADIO AM/FM/WB/Clock/Bluetooth/USB Input/3MM Auxiliary Input, MP3, Apple Device Play & Control, Bluetooth for Phone & Music, with Multiple Speakers

BACK-UP ALARM Electric, 102 dBA

TRAILER CONNECTION SOCKET 7-Way; Mounted at Rear of Frame, Wired for Turn Signals Independent of Stop, Compatible with Trailers That Have Amber or Side Turn Lamps

BATTERY BOX Steel with Plastic Cover, 18" Wide, 2, 3, or 4 Battery Capacity, Mounted Left Side Back of Cab

JUMP START STUD Remote Mounted

Includes

Description

: JUMP START STUD Mounted to Battery Box

HORN, AIR Black, Single Trumpet, Air Solenoid Operated

SWITCH, TOGGLE, FOR WORK LIGHT Lighted; on Instrument Panel and Wiring Effects for Customer Furnished Back of Cab Light

HEADLIGHTS Long Life Halogen; for Two Light System

CLEARANCE/MARKER LIGHTS (5) {Truck Lite} Amber LED Lights, Flush Mounted on Cab or Sunshade

STARTING MOTOR {Delco Remy 38MT Type 300} 12 Volt; less Thermal Over-Crank Protection

INDICATOR, LOW COOLANT LEVEL with Audible Alarm

CIRCUIT BREAKERS Manual-Reset (Main Panel) SAE Type III with Trip Indicators, Replaces All Fuses

TURN SIGNALS, FRONT Includes LED Side Turn Lights Mounted on Fender

INSULATION, UNDER HOOD for Sound Abatement

GRILLE Stationary, Chrome

INSULATION, SPLASH PANELS for Sound Abatement

BUG SCREEN Mounted Behind Grille

FRONT END Tilting, Fiberglass, with Three Piece Construction; for WorkStar

PAINT SCHEMATIC, PT-1 Single Color, Design 100

Includes

: PAINT SCHEMATIC ID LETTERS "GM"

PAINT TYPE Base Coat/Clear Coat, 1-2 Tone

PAINT CLASS Premium Color

CLUTCH Omit Item (Clutch & Control)

ANTI-FREEZE Red, Extended Life Coolant; To -40 Degrees F/ -40 Degrees C, Freeze Protection

BLOCK HEATER, ENGINE (Phillips) 120V/1250W

Includes

: BLOCK HEATER SOCKET Receptacle Type; Mounted below Drivers Door

ENGINE, DIESEL {Navistar N9} EPA 2010, SCR, 300 HP @ 2000 RPM, 860 lb-ft Torque @ 1200 RPM, 2200 RPM Governed Speed, 300 Peak HP (MAX)

Includes

- : AIR COMPRESSOR AIR SUPPLY LINE Naturally-Aspirated (Air Brake Chassis Only)
- : COLD STARTING EQUIPMENT Intake Manifold Electric Grid Heater with Engine ECM Control
- : CRUISE CONTROL Electronic; Controls Integral to Steering Wheel
- : ENGINE OIL DRAIN PLUG Magnetic
- : ENGINE SHUTDOWN Electric, Key Operated
- : FUEL FILTER Included with Fuel/Water Separator
- : GOVERNOR Electronic
- : OIL FILTER, ENGINE Spin-On Type
- : WET TYPE CYLINDER SLEEVES

FAN DRIVE {Horton Drivemaster Polar Extreme} Direct Drive Type, Two Speed, with Residual Torque Device for Disengaged Fan Speed

<u>Includes</u>

: FAN Nylon

RADIATOR Aluminum, Cross Flow, Series System; 1228 Sgln Core and 648 Sgln Charge Air Cooler

AIR CLEANER Dual Element, with Integral Pre Cleaner

Includes

: GAUGE, AIR CLEANER RESTRICTION Air Cleaner Mounted

FEDERAL EMISSIONS (Navistar N9 & N10) EPA, OBD and GHG Certified for Calendar Year 2017

THROTTLE, HAND CONTROL Engine Speed Control for PTO; Electronic, Mobile, Variable Speed; (Range 2 to 20 MPH) Mounted on Steering Wheel

ENGINE CONTROL, REMOTE MOUNTED Provision for; Includes Wiring for Body Builder Installation of PTO Controls; with Ignition Switch Control for MaxxForce and Navistar post 2007 Emissions Electronic Engines

HOSE CLAMPS, RADIATOR HOSES {R.G. Ray Mini Flex Seal} Coil Spring/"T"-Bolt Type, for Radiator Hoses over 1" I.D.

EMISSION COMPLIANCE Federal, Does Not Comply with California Clean Air Idle Regulations

TRANSMISSION, AUTOMATIC {Allison 3500_RDS_P} 5th Generation Controls; Wide Ratio, 6-Speed, with Double Overdrive; On/Off Hwy; Includes Oil Level Sensor, with PTO Provision, Less Retarder, with 80,000-lb GVW & GCW Max.

OIL COOLER, AUTO TRANSMISSION (Modine) Water to Oil Type

TRANSMISSION SHIFT CONTROL (Allison) Push-Button Type; for Allison 3000 & 4000 Series Transmission

TRANSMISSION OIL Synthetic; 29 thru 42 Pints

ALLISON SPARE INPUT/OUTPUT for Rugged Duty Series (RDS); General Purpose Trucks, Construction

SHIFT CONTROL PARAMETERS Allison 3000 or 4000 Series Transmissions, 5th Generation Controls, Performance Programming

PTO LOCATION Left Side of Transmission

AXLE, REAR, SINGLE {Meritor RS-23-160} Single Reduction, 23,000-lb Capacity, Driver Controlled Locking Differential, 200 Wheel Ends . Gear Ratio: 4.89

Includes

: REAR AXLE DRAIN PLUG (1) Magnetic, For Single Rear Axle

Notes

- : The following features should be considered when calculating Rear GAWR: Rear Axles; Rear Suspension; Brake System; Brakes, Rear Air Cam; Brake Shoes, Rear; Special Rating, GAWR; Wheels; Tires.
- : When Specifying Axle Ratio, Check Performance Guidelines and TCAPE for Startability and Performance

SUSPENSION, RR, SPRING, SINGLE Vari-Rate; 23,500-lb Capacity

Notes

: The following features should be considered when calculating Rear GAWR: Rear Axles; Rear Suspension; Brake System; Brakes, Rear Air Cam; Brake Shoes, Rear; Special Rating, GAWR; Wheels; Tires.

AXLE, REAR, LUBE {EmGard FE-75W-90} Synthetic Oil; 30 thru 39.99 Pints

FUEL/WATER SEPARATOR with Thermostatic Fuel Temperature Controlled Electric Heater, and Filter Restriction/Change Indicator, Includes Standard Equipment Water-in-Fuel Sensor

FUEL TANK Top Draw; D-Style, Non-Polished Aluminum, 16" Tank Depth, 50 U.S. Gal., 189 L Capacity, with Quick Connect Outlet, Mounted Left Side, Under Cab

DEF TANK 7 U.S. Gal. 26.5L Capacity, Frame Mounted Outside Left Rail, Under Cab

CAB Extended Conventional

Includes

- : ARM REST (2) Molded Plastic; One Each Door
- : COAT HOOK, CAB Located on Rear Wall, Centered Above Rear Window
- : CUP HOLDERS Two Cup Holders, Located in Lower Center of Instrument Panel

Description

- : DOME LIGHT, CAB Rectangular, Door Activated and Push On-Off at Light Lens, Timed Theater Dimming, Integral to Console, Center Mounted
- : GLASS, ALL WINDOWS Tinted
- : GRAB HANDLE, CAB INTERIOR (1) "A" Pillar Mounted, Passenger Side
- : GRAB HANDLE, CAB INTERIOR (2) Front of "B" Pillar Mounted, One Each Side
- : INTERIOR SHEET METAL Upper Door (Above Window Ledge) Painted Exterior Color
- : STEP (4) Two Steps Per Door
- : WINDOWS, PRIVACY GLASS Rear Side Windows and Rear Window, Dark PrivaGuard Glass

Notes

: 26" CA Loss

GAUGE CLUSTER English with English Electronic Speedometer

Includes

- : GAUGE CLUSTER (6) Engine Oil Pressure (Electronic), Water Temperature (Electronic), Fuel (Electronic), Tachometer (Electronic), Voltmeter, Washer Fluid Level
- : ODOMETER DISPLAY, Miles, Trip Miles, Engine Hours, Trip Hours, Fault Code Readout
- : WARNING SYSTEM Low Fuel, Low Oil Pressure, High Engine Coolant Temp, and Low Battery Voltage (Visual and Audible)

GAUGE, OIL TEMP, AUTO TRANS, for Allison Transmission

GAUGE, OIL TEMP, REAR AXLE

GAUGE, AIR CLEANER RESTRICTION (Filter-Minder) with Black Bezel Mounted in Instrument Panel

IP CLUSTER DISPLAY On Board Diagnostics Display of Fault Codes in Gauge Cluster

GAUGE, DEF FLUID LEVEL

SEAT, DRIVER (National 2000) Air Suspension, High Back with Integral Headrest, Cloth, Isolator, 1 Chamber Lumbar, 2 Position Front Cushion Adjust, -3 to +14 Degree Back Angle Adjust

Includes

: SEAT BELT 3-Point, Lap and Shoulder Belt Type

SEAT, REAR {National} BENCH; Full Width; Cloth, with Fixed Mid Back

MIRROR, CONVEX, LOOK DOWN {Lang Mekra} Right Side; 6" x 10 1/4", with Bright Finish

MIRRORS (2) {Lang Mekra} Styled; Rectangular, Power Both Sides, Thermostatically Controlled Heated Heads, Clearance Lights LED, Bright Finish Heads & Brackets, Breakaway Type, 7.09" x 15.75" & Integral Convex Both Sides, 102" Inside Spacing

SEAT, PASSENGER (National) Non Suspension, High Back, Fixed Back, Integral Headrest, Cloth

AIR CONDITIONER (Blend-Air) with Integral Heater & Defroster

Includes

- : HEATER HOSES Premium
- : HOSE CLAMPS, HEATER HOSE Mubea Constant Tension Clamps
- : REFRIGERANT Hydrofluorocarbon HFC-134A

INSTRUMENT PANEL Center Section, Flat Panel

HVAC FRESH AIR FILTER

CAB REAR SUSPENSION Air Bag Type

CAB INTERIOR TRIM Premium; for Extended Cab

Includes

- : "A" PILLAR COVER Molded Plastic
- : CAB INTERIOR TRIM PANELS Cloth Covered Molded Plastic, Full Height; All Exposed Interior Sheet Metal is Covered Except for the Following: with a Two-Man Passenger Seat or with a Full Bench Seat the Back Panel is Completely Void of Covering
- : CAB SOUND INSULATION Includes Dash and Engine Cover Insulators

INTERNATIONAL®

Vehicle Specifications 2018 7400 SFA 4X2 (SA525)

June 15, 2017

Description

- : CAB, INTERIOR TRIM, CLOSEOUT Lower Dash Closeout Panel; Molded Plastic; Under Instrument Panel Driver Side
- : CONSOLE, OVERHEAD Molded Plastic; With Dual Storage Pockets with Retainer Nets, CB Radio Pocket, Speakers, and Reading Lights
- : COURTESY LIGHT (2) Mounted In Front Map Pocket Left and Right Side
- : DOOR TRIM PANELS with Cloth Insert on Bolster Driver and Passenger Doors
- : FLOOR COVERING Rubber, Black
- : GAUGE, TEMPERATURE, AMBIENT Includes Wiring and Sensor With Display Unit Mounted in Cluster
- : HEADLINER Soft Padded Cloth
- : INSTRUMENT PANEL TRIM Molded Plastic with Black Center Section
- : STORAGE POCKET, DOOR (2) Molded Plastic (Carpet Texture), Full-Length; Driver and Passenger Doors
- : SUN VISOR (3) Padded Vinyl: 2 Moveable (Front-to-Side) Primary Visors, Driver Side with Vanity Mirror and Toll Ticket Strap, plus 1 Auxiliary Visor (Front Only), Driver Side

WINDSHIELD WIPER BLADES Snow Type

WHEELS, FRONT (Accuride 28828) DISC; 22.5x8.25 Rims, Powder Coat Steel, 2-Hand Hole, 10-Stud, 285.75mm BC, Hub-Piloted, Flanged Nut, with .472" Thick Increased Capacity Disc and with Steel Hubs

WHEELS, REAR (Accuride 28828) DUAL DISC; 22.5x8.25 Rims, Powder Coat Steel, 2-Hand Hole, 10-Stud, 285.75mm BC, Hub-Piloted, Flanged Nut, with .472" Thick Increased Capacity Disc and with Steel Hubs

BDY INTG, REMOTE POWER MODULE (2) Mounted Inside Cab behind Driver Seat; Up to 6 Outputs & 6 Inputs each, Max. 20 amp. per Channel, Max. 80 amp Total (Includes 2 Switch Packs with Latched Switches)

BDY INTG, PTO ACCOMMODATION for Electric over Hydraulic PTO, Does Not Include Solenoids, with Latched Switch Mounted on Dash Includes Audible Alarm and Indicator Light in Gauge Cluster (Requires 1 Remote Power Module input & 1 output)

- (2) TIRE, FRONT 11R22.5 Load Range G HSR2 (CONTINENTAL), 498 rev/mile, 75 MPH, All-Position
- (4) TIRE, REAR 11R22.5 Load Range G HDR2 (CONTINENTAL), 491 rev/mile, 75 MPH, Drive

Cab schematic 100GM

Location 1: 4017, Dark Safety Yellow (Prem)

Chassis schematic N/A

Services Section:

WARRANTY Standard for WorkStar 7300/7400 (4x2, 4x4, 6x4, 6x6), Effective with Vehicles Built January 2, 2015 or Later, CTS-2002U

RAW MATERIALS SURCHARGE: HDD

OBD-2

PORTABLE DIAGNOSTIC TOOL AND SOFTWARE.

Financial Summary 2018 7400 SFA 4X2 (SA525)

(US DOLLAR)

	<u>Price</u>
	\$123,999.00
	\$7,900.00
	\$3,000.00
\$2,200.00	
	\$2,200.00
	\$137,099.00
	(\$41,112.00)
	\$95,987.00
	\$95,987.00
	\$95,987.00
	\$95,987.00
	\$2,200.00

Thank you for the opportunity to offer our quotation for your equipment needs. We look forward to your acceptance of this proposal. All prices are firm for thirty days from the date of this quotation. Prices are subject to revision after this date. Payment terms are C.O.D. No credit card payments will be accepted.

Pricing may be subject to federal, state, local taxes and surcharges at time of invoicing.

Despite all efforts by McCandless Truck Center LLC to meet delivery dates, certain contingencies which cannot be foreseen or guarded against may cause delays in production and delivery. Customer agrees that McCandless Truck Center, LLC shall not be held liable for any damages for delays in delivery.

Approved by Seller:	Accepted by Purchaser:
Official Title and Date	Firm or Business Name
Authorized Signature	Authorized Signature and Date
This proposal is not binding upon the seller without Seller's Authorized Signature	
	Official Title and Date

The TOPS FET calculation is an estimate for reference purposes only. The seller or retailer is responsible for calculating and reporting/paying appropriate FET to the IRS.

8

INTERNATIONAL® June 15, 2017

Prepared For:

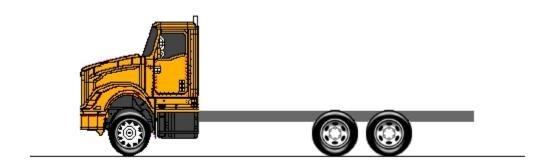
CAB:

DENVER INTERNATIONAL AIRPORT VICTOR LOVATO 27500 E 80th Ave. Denver, CO 80249-6365 (303)342 - 2885

Reference ID: CDOT #311000478

Presented By:
MCCANDLESS TRUCK CENTER LLC
Ron Wasinger
16704 EAST 32ND AVENUE
AURORA CO 80011 (303)739-9900

EXHIBIT C



Model Profile 2018 HX620 6x4 (HX62F)

MISSION: Requested GVWR: 54000. Calc. GVWR: 64000

DIMENSION: Wheelbase: 232.00, CA: 163.00, Axle to Frame: 112.00

ENGINE, DIESEL: {Cummins X15 485} Performance Series, EPA 2017, 485 HP @ 1950 RPM, 1650 lb-ft Torque @

1150 RPM, 2000 RPM Governed Speed, 497 Peak HP (Max)

TRANSMISSION, AUTOMATIC: {Allison 4500_RDS_P} 5th Generation Controls; Wide Ratio, 6-Speed, with Double Overdrive; On/

Off Hwy; Includes Oil Level Sensor, with PTO Provision, Less Retarder

CLUTCH: Omit Item (Clutch & Control)

AXLE, FRONT NON-DRIVING: {Meritor MFS-18-133A} Wide Track, I-Beam Type, 18,000-lb Capacity

Calc. Geared Speed: 84.8 MPH

AXLE, REAR, TANDEM: {Meritor RT-46-164P} Single Reduction, Standard Width, 46,000-lb Capacity, with Lube Pump,

Driver Controlled Locking Differential in Forward-Rear and Rear-Rear Axle, 200 Wheel Ends Gear Ratio: 4.30

Conventional

TIRE, FRONT: (2) 315/80R22.5 Load Range L HSC1 (CONTINENTAL), 484 rev/mile, 68 MPH, All-Position

TIRE, REAR: (8) 11R22.5 Load Range G HDR2 (CONTINENTAL), 491 rev/mile, 75 MPH, Drive

SUSPENSION, REAR, TANDEM: {Hendrickson HMX-460-54} Walking Beam Type 54" Axle Spacing; 46,000-lb Capacity, with

Rubber End Bushings, Transverse Torque Rods, Less Shock Absorbers

PAINT: Cab schematic 100LX

Location 1: 4017, Dark Safety Yellow (Prem)

Chassis schematic N/A

Base Chassis, Model HX620 6x4 with 232.00 Wheelbase, 163.00 CA, and 112.00 Axle to Frame.

CROSSMEMBER. REAR Relocated to End of Frame

CROSSMEMBER, FRAME TIE for Standard Duty

FRAME RAILS Heat Treated Alloy Steel (120,000 PSI Yield); 12.250" x 3.380" x 0.375" (304.8mm x 85.6mm x 9.5mm); 550.0" (13970mm) Maximum OAL

LICENSE PLATE HOLDER Single Plate, Swing Type, Mounted Below Front Bumper

BUMPER, FRONT Full Width, Formed Stainless Clad Aluminum, Bright Finish

CROSSMEMBER, REAR, AF (2) 5 Piece

TOW HOOK, FRONT (2) Frame Mounted; 80,000-lb. Total Capacity

TOW HOOK, REAR (2) Frame Mounted; 80,000-lb. Total Capacity

WHEELBASE RANGE 191" (485cm) Through and Including 236" (600cm)

AXLE, FRONT NON-DRIVING (Meritor MFS-18-133A) Wide Track, I-Beam Type, 18,000-lb Capacity

SUSPENSION, FRONT, SPRING Parabolic, Taper Leaf; 18,000-lb Capacity; with Shock Absorbers

BRAKE SYSTEM, AIR Dual System for Straight Truck Applications

Includes

- : BRAKE LINES Color and Size Coded Nylon
- : DRAIN VALVE Twist-Type
- : DUST SHIELDS, FRONT BRAKE
- : DUST SHIELDS, REAR BRAKE
- : GAUGE, AIR PRESSURE (2) Air 1 and Air 2 Gauges; Located in Instrument Cluster
- : PARKING BRAKE CONTROL Yellow Knob, Located on Instrument Panel
- : PARKING BRAKE VALVE For Truck
- : QUICK RELEASE VALVE On Rear Axle for Spring Brake Release: 1 for 4x2, 2 for 6x4
- : SLACK ADJUSTERS, FRONT Automatic
- : SLACK ADJUSTERS, REAR Automatic
- : SPRING BRAKE MODULATOR VALVE SR-7 with relay valve for 6x4/8x6
- : SWITCH, AUXILIARY Interrupter for Cab Clearance/Marker Lights (Blinks Lights with Headlight Switch in "ON" Position); Instrument Panel Mounted

BRAKES, FRONT, AIR CAM 16.5" x 6", Includes 24 Sqln Long Stroke Brake Chambers

DRAIN VALVE {Bendix DV-2} Automatic, with Heater, for Air Tank

AIR BRAKE ABS (Bendix AntiLock Brake System) Full Vehicle Wheel Control System (6-Channel 6 Sensor/6 Modulator)

AIR DRYER (Bendix AD-IP) with Heater

BRAKE CHAMBERS, REAR AXLE (Bendix EverSure) 30/30 Spring Brake

BRAKE CHAMBERS, FRONT AXLE (Bendix) 24 SqIn

BRAKES, REAR, AIR CAM S-Cam; 16.5" x 7.0"; Includes 30/30 Sq.In. Long Stroke Brake Chamber and Spring Actuated Parking Brake

AIR COMPRESSOR (Cummins) 18.7 CFM Capacity

AIR TANK LOCATION (3): One Mounted Inside Left Rail, Back of Cab, Two Mounted Between Rails, Back of Cab

AIR COMPRESSOR DISCHARGE LINE 1/2" ID to 5/8" ID Teflon Hose, with Stainless Steel Braid; to Air Dryer

STEERING COLUMN Tilting and Telescoping

STEERING WHEEL 4-Spoke; 18" Dia., Black Leather Wrapped

STEERING GEAR (2) (Sheppard M100/M80) Dual Power

AFTERTREATMENT COVER Polished Aluminum

EXHAUST SYSTEM Single Horizontal Aftertreatment Device, Frame Mounted Right Side Under Cab; Includes Dual Vertical Tail Pipes & Bright Guards, Cab Mounted

ENGINE COMPRESSION BRAKE (Cummins) Interbrake For Cummins Signature/ISX/X15 Engines; Furnished with Engine

TAIL PIPE (2) Turnback Type, Bright, for Dual Exhaust

SWITCH, FOR EXHAUST 3 Position, Momentary, Lighted Momentary, ON/CANCEL, Center Stable, INHIBIT REGEN, Mounted in IP Inhibits Diesel Particulate Filter Regeneration When Switch is Moved to ON While Engine is Running, Resets When Ignition is Turned OFF

ELECTRICAL SYSTEM 12-Volt, Standard Equipment

Includes

- : HAZARD SWITCH Integral with Turn Signal Switch
- : HEADLIGHT DIMMER SWITCH Integral with Turn Signal Lever
- : PARKING LIGHT Integral with Front Turn Signal and Rear Tail Light
- : STARTER SWITCH Electric, Key Operated
- : STOP, TURN, TAIL & B/U LIGHTS Dual, Rear, Combination with Reflector
- : TURN SIGNAL SWITCH Manual Cancelling with Lane Change Feature
- : TURN SIGNALS, FRONT Includes Integral Reflectors and Side Marker Lights; Fender Mounted
- : WINDSHIELD WIPER SWITCH 2-Speed with Wash and Intermittent Feature, Steering Column Mounted
- : WINDSHIELD WIPERS Single Motor, Electric, Cowl Mounted
- : WIRING, CHASSIS Color Coded and Continuously Numbered

HORN, ELECTRIC (2) Disc Style

SPOT LIGHT Chrome Left Side Mounted

POWER SOURCE Cigar Type Receptacle without Plug and Cord

JUMP START STUD (2) Remote Mounted

ALTERNATOR (Bosch LH160) Brush Type, 12 Volt 160 Amp. Capacity, Pad Mount

BODY BUILDER WIRING Back of Standard Cab at Left Frame or Under Extended or Crew Cab at Left Frame; Includes Sealed Connectors for Tail/Amber Turn/Marker/ Backup/Accessory Power/Ground and Sealed Connector for Stop/Turn

BATTERY SYSTEM {Exide Roadforce XRF-31D} (3) AGM 12-Volt 2775CCA Total

2-WAY RADIO Wiring Effects; Wiring with 20 Amp Fuse Protection, Includes Ignition Wire with 5 Amp Fuse, Wire Ends Heat Shrink and 10' Coil Taped to Base Harness

RADIO AM/FM/WB/Clock/Bluetooth/USB Input/3MM Auxiliary Input, MP3, Apple Device Play & Control, Bluetooth for Phone & Music, with Multiple Speakers

ANTENNA BASE (2) Single Function, (1) for CB and (1) for Entertainment Radio, without Splitter, Separate Lead-Ins, with CB Antenna Mounted on Left Mirror and AM/FM Antenna Mounted on Right Mirror

STOP, TURN, TAIL & B/U LIGHTS {Truck Lite} Super 44, with LED Lamps for Stop, Turn & Tail Lights and Truck Lite Super 40 Lamps for Backup lights, Less Power Module, Less Rubber Mount, Includes Separate Rear Reflectors

BATTERY BOX Aluminum, with Aluminum Cover, 10.5" Wide, 2 or 3 Battery Capacity, Mounted Right Side Back of Cab

POWER SOURCE, TERMINAL TYPE 2-Post

BATTERY BOX COVER Aluminum

HORN, AIR (2) {Grover} Rectangular Bell; Chrome

RUNNING LIGHT (2) Daytime

HEADLIGHTS ON W/WIPERS Headlights Will Automatically Turn on if Windshield Wipers are turned on

STARTING MOTOR {Delco Remy 39MT} 12 Volt; Gear Reduced, with Thermal Over-Crank Protection

BATTERY DISCONNECT SWITCH {Cole-Hersee} for Cab Power Disconnect Switch, Lever Operated, Does Not Disconnect Charging Circuits, Cab Mounted

CIRCUIT BREAKERS Manual-Reset (Main Panel) SAE Type III with Trip Indicators, Replaces All Fuses

TOGGLE SWITCH, AUXILIARY (4) with Four 20-Amp Fuses/Circuit Breakers

LIGHT, WORK (2) Pedestal Mounted BOC with Switch on Instrument Panel

HEADLIGHTS Halogen, Composite Combination

FOG LIGHTS (2) LED, Selective Yellow

FENDER EXTENSIONS Rubber

LOGOS EXTERIOR Badges

FRONT END Tilting Composite

GRILLE, Chrome Vertical Accent Bars with Black Mesh

BUG SCREEN Mounted Behind Grille

BUG DEFLECTOR Stainless Steel, Mounted on Hood

PAINT SCHEMATIC, PT-1 Single Color, Design 100

Includes

: PAINT SCHEMATIC ID LETTERS "LX"

PAINT TYPE Base Coat/Clear Coat, 1-2 Tone

PAINT CLASS Premium Color

OVER THE AIR PROGRAMMING for Cummins Engines

PROMOTIONAL PACKAGE Government and Municipal Silver Package; Two Year Limited Subscription of On-Command Service Information (Formerly Fleet ISIS), and On-Command Parts Information (Formerly Fleet Parts Catalog), for PayStar or HX

CLUTCH Omit Item (Clutch & Control)

ANTI-FREEZE Red, Extended Life Coolant; To -40 Degrees F/ -40 Degrees C, Freeze Protection

BLOCK HEATER, ENGINE {Phillips} 120V/1500W

COLD STARTING EQUIPMENT Automatic Ether; with Engine ECM Control

ENGINE, DIESEL {Cummins X15 485} Performance Series, EPA 2017, 485 HP @ 1950 RPM, 1650 lb-ft Torque @ 1150 RPM, 2000 RPM Governed Speed, 497 Peak HP (Max)

FAN DRIVE (Horton Drivemaster) Direct Drive Type, Two Speed with Residual Torque Device for Disengaged Fan Speed

RADIATOR Aluminum; Front to Back, Down Flow System, 1564.8 Sqln, 556.8 Sqln CAC

FEDERAL EMISSIONS (Cummins X15) EPA, OBD and GHG Certified for Calendar Year 2017

AIR CLEANER Dual; Polished Stainless Steel; Mounted One on Each Side of Cowl Ahead of The Doors

FAN OVERRIDE Manual; with Electric Switch on Instrument Panel, (Fan On with Switch On)

HOSE CLAMPS, RADIATOR HOSES, Mechanical Type; with Constant-Tension Functionality

FAN DRIVE SPECIAL EFFECTS Fan Cooling Ring with Fan Shroud Effects, Engine Mounted

EMISSION COMPLIANCE Federal, Does Not Comply with California Clean Air Idle Regulations

TRANSMISSION, AUTOMATIC {Allison 4500_RDS_P} 5th Generation Controls; Wide Ratio, 6-Speed, with Double Overdrive; On/Off Hwy; Includes Oil Level Sensor, with PTO Provision, Less Retarder

TRANSMISSION SHIFT CONTROL (Allison) Push-Button Type; for Allison 3000 & 4000 Series Transmission

OIL COOLER, AUTO TRANSMISSION (Modine) Remote Mounted; Not for use with Retarder

TRANSMISSION OIL Synthetic; 63 thru 76 Pints

AUTOMATIC NEUTRAL Allison WT Transmission Shifts to Neutral When Parking Brake is Engaged and Remains in Neutral When Parking Brake is Disengaged

ALLISON SPARE INPUT/OUTPUT for Rugged Duty Series (RDS); General Purpose Trucks Modified for Single Input Auto Neutral

PTO CONTROL, DASH MOUNTED For Customer Provided PTO; Includes Control Valve, Piping and Wiring, Wired for PTO

SHIFT CONTROL PARAMETERS Allison 3000 or 4000 Series Transmissions, 5th Generation Controls, Performance Programming

SHIELD, TEMPERATURE SENSOR Mounted to Rear Axle

AXLE, REAR, TANDEM {Meritor RT-46-164P} Single Reduction, Standard Width, 46,000-lb Capacity, with Lube Pump, Driver Controlled Locking Differential in Forward-Rear and Rear-Rear Axle, 200 Wheel Ends. Gear Ratio: 4.30

SUSPENSION, REAR, TANDEM {Hendrickson HMX-460-54} Walking Beam Type 54" Axle Spacing; 46,000-lb Capacity, with Rubber End Bushings, Transverse Torque Rods, Less Shock Absorbers

SUSPENSION/REAR-AXLE IDENTITY for Meritor Tandem Rear Axles with Bar-Pin Beam Attachment Type Suspensions

DIFF. SWITCH CONTROLS Two Independent Switches for Control Traction Differentials on Tandem Rear Axles, Mounted on Dash

SHOCK ABSORBERS, REAR (4) for Hendrickson HMX Suspension Only, Mounted from Frame to Beam

AXLE, REAR, LUBE (EmGard FE-75W-90) Synthetic Oil; 65 thru 89.99 Pints

DEF TANK 9.5 U.S. Gal. 35.9L Capacity, Frame Mounted Outside Left Rail, Under Cab

FUEL/WATER SEPARATOR {Davco Fuel Pro 382} 12 Volt D.C. Pre-Heater, Includes Water-In-Fuel Light, Mounted in Standard Location

FUEL TANK Top Draw; Polished Aluminum, 26" Diam., 70 U.S. Gal., 265 L Capacity Mounted Left Side, Under Cab

CAB Conventional

Includes

- : CLEARANCE/MARKER LIGHTS (5) LED Roof Mounted
- : COAT HOOK, CAB Located on Rear Wall, Centered Above Rear Window
- : CONSOLE, CENTER Includes Two Cup Holders with Ash Cup and One Additional Storage Area
- : GLASS, ALL WINDOWS Tinted
- : GRAB HANDLE, CAB INTERIOR (2) One Each Side
- : GRAB HANDLE, EXTERIOR (2) Mounted Behind Driver and Passenger Doors
- : SPEAKERS IN CAB (4) Two Located in B-Pillar, Two Located Overhead on Driver and Passenger Sides
- : STEP (4) Two Steps Per Door

GAUGE CLUSTER English with English Electronic Speedometer

GAUGE, OIL TEMP, REAR AXLE

GAUGE, AIR CLEANER RESTRICTION (Filter-Minder) Mounted in Instrument Panel

SEAT, DRIVER {National 2000 Model 195} Air Suspension, Hi Back, Vinyl W/Cloth Insert, 2 Arm Rests, Isolator, Adjuster, 3 Chamber Lumbar, 6 Way Front Adj, 3 Way Rear Cushion Adj, 2-15 Degree Back Angle Adjustment, Adj Side Bolster, Vinyl Suspension Cover, Heat

SEAT, PASSENGER {National 2000 Model 192} Non Suspension, High Back, Vinyl Boxing with Cloth Facing, 11 Degree Back Angle Adjust

MIRRORS (2) Power Adjust, Thermostatically Controlled Heated Heads, LED Clearance Lights, Bright Finish Heads and Arms, Black Brackets, 7.55" x 14.1" Flat Glass, 7.48" x 6.77" Convex Glass Both Sides

MIRROR, CONVEX, LOOK DOWN Right Side, Bright, 6" x 10 1/4"

CAB INTERIOR TRIM Classic, for HX Day Cab

Includes

: CONSOLE, OVERHEAD Molded Plastic with Three Storage Pockets; One with Velcro Strap for CB Radio Mounting; Two with Netting; Light Switches for Dome and Courtesy Lights

- : FLOOR COVERING Rubber, Black
- : SUN VISOR (2) Vinyl with Toll Ticket Strap

HEATER, ENHANCED CIRCULATION (Bergstrom) Control, for Extreme Cold Weather Climates

WINDOW, REAR 52.25" Wide

WINDOW, POWER (2) in Left and Right Doors

HOSE CLAMPS, HEATER HOSE (Breeze) Belleville Washer Type

APADS SYSTEM {Index Sensors & Controls} Air Conditioner Protection and Diagnostics System; Use with Temperature Controlled Fan

CAB DOOR LOCKS Power

AIR CONDITIONER (International Blend-Air) with Integral Heater & Defroster

WINDSHIELD Single Piece

CAB REAR SUSPENSION Dual Frame Mounted Cab Rear Air Suspension; Includes Special Crossmember Assembly

CAB SKIRTS Polished Stainless Steel; Includes LED Running Lights

SUNSHADE, EXTERIOR Bright Finish; Includes Integral Clearance/Marker Lights

GRAB HANDLE Exterior; Towel Bar Type In Lieu Of Non-Bright Grab Handles; for use with Cab or Cab/Sleeper Non-Bright Access, without Frame Access or Chassis Skirts

WHEELS, FRONT (Accuride 41730) DISC; 22.5x9.00 Rims, Polished Aluminum, 10-Stud, 285.75mm BC, Hub-Piloted, Flanged Nut, with Steel Hubs

WHEELS, REAR {Accuride 29169} DUAL DISC; 22.5x8.25 Rims, Powder Coat Steel, 5-Hand Hole, 10-Stud, 285.75mm BC, Hub-Piloted, Flanged Nut, with .472" Thick Increased Capacity Disc and Steel Hubs

COATING IDENTITY, FRONT WHEELS (Accuride Accu-shield) Disc Front Wheels; Aluminum, with Vendor Applied Clear Coat Not for Wide Base

- (8) TIRE, REAR 11R22.5 Load Range G HDR2 (CONTINENTAL), 491 rev/mile, 75 MPH, Drive
- (2) TIRE, FRONT 315/80R22.5 Load Range L HSC1 (CONTINENTAL), 484 rev/mile, 68 MPH, All-Position

Cab schematic 100LX

Location 1: 4017, Dark Safety Yellow (Prem)

Chassis schematic N/A

Services Section:

WARRANTY Standard for HX Series, Effective with Vehicles Built December 7, 2015 or Later, CTS-2015A

RELOCATE BATTERIES TO ACCOMMODATE SIDE COMPARTMENTS

FREIGHT TO AND FROM MONTANA

Financial Summary 2018 HX620 6x4 (HX62F)

(US DOLLAR)

<u>Description</u>		<u>Price</u>
Total Factory List Price Including Options:		\$251,436.00
Total Goods Purchased:		\$3,500.00
Total Preparation And Delivery:		\$5,000.00
Freight	\$2,200.00	
Total Freight:		\$2,200.00
Total Factory List Price Including Freight:		\$262,136.00
Less Customer Allowance:		(\$120,843.00)
Total Vehicle Price:		\$141,293.00
Total Sale Price:		\$141,293.00
Total Per Vehicle Sales Price:		\$141,293.00
Net Sales Price:		\$141,293.00

Thank you for the opportunity to offer our quotation for your equipment needs. We look forward to your acceptance of this proposal. All prices are firm for thirty days from the date of this quotation. Prices are subject to revision after this date. Payment terms are C.O.D. No credit card payments will be accepted.

Pricing may be subject to federal, state, local taxes and surcharges at time of invoicing.

Despite all efforts by McCandless Truck Center LLC to meet delivery dates, certain contingencies which cannot be foreseen or guarded against may cause delays in production and delivery. Customer agrees that McCandless Truck Center, LLC shall not be held liable for any damages for delays in delivery.

Approved by Seller:	Accepted by Purchaser:
Official Title and Date	Firm or Business Name
Authorized Signature	Authorized Signature and Date
This proposal is not binding upon the seller without Seller's Authorized Signature	
	Official Title and Date

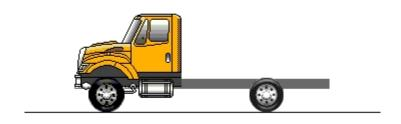
The TOPS FET calculation is an estimate for reference purposes only. The seller or retailer is responsible for calculating and reporting/paying appropriate FET to the IRS.

INTERNATIONAL® June 15, 2017

Prepared For:

DENVER INTERNATIONAL AIRPORT VICTOR LOVATO 27500 E 80th Ave. Denver, CO 80249-6365 (303)342 - 2885 Reference ID: CDOT #311000483 Presented By:
MCCANDLESS TRUCK CENTER LLC
Ron Wasinger
16704 EAST 32ND AVENUE
AURORA CO 80011 (303)739-9900

EHXIBIT D



Model Profile 2018 7400 SFA 4X2 (SA525)

MISSION: Requested GVWR: 33000. Calc. GVWR: 35350

Calc. Geared Speed: 86.5 MPH

DIMENSION: Wheelbase: 160.00, CA: 85.00, Axle to Frame: 63.00

ENGINE, DIESEL: {Navistar N9} EPA 2010, SCR, 315 HP @ 2000 RPM, 950 lb-ft Torque @ 1200 RPM, 2200 RPM

Governed Speed, 315 Peak HP (Max)

TRANSMISSION, AUTOMATIC: {Allison 3000_RDS_P} 5th Generation Controls; Close Ratio, 6-Speed, with Double Overdrive;

On/Off Hwy; Includes Oil Level Sensor, with PTO Provision, Less Retarder, with 80,000-lb GVW

& GCW Max.

CLUTCH: Omit Item (Clutch & Control)

AXLE, FRONT NON-DRIVING: {Dana Spicer E-1462W} Wide Track, I-Beam Type, 14,000-lb Capacity

AXLE, REAR, SINGLE: {Dana Spicer S23-170D} Single Reduction, 23,000-lb Capacity, Driver Controlled Locking

Differential, R Wheel Ends Gear Ratio: 4.78

CAB: Conventional

TIRE, FRONT:
(2) 11R22.5 Load Range G HSR2 (CONTINENTAL), 498 rev/mile, 75 MPH, All-Position TIRE, REAR:
(4) 11R22.5 Load Range G HDR2 (CONTINENTAL), 491 rev/mile, 75 MPH, Drive SUSPENSION, RR, SPRING, SINGLE: Vari-Rate; 31,000-lb Capacity, Includes 4500-lb Capacity Multileaf Auxiliary

PAINT: Cab schematic 100GM

Location 1: 4017, Dark Safety Yellow (Prem)

1

Chassis schematic N/A

Description

Base Chassis, Model 7400 SFA 4X2 with 160.00 Wheelbase, 85.00 CA, and 63.00 Axle to Frame.

FRAME RAILS Heat Treated Alloy Steel (120,000 PSI Yield); 10.866" x 3.622" x 0.433" (276.0mm x 92.0mm x 11.1mm); 456.0" (11582mm) Maximum OAL

BUMPER, FRONT Omit Item

FRAME EXTENSION, FRONT Integral; 20" In Front of Grille

CROSSMEMBER, FRONT for Hydraulic Pump, Mounting Flange to Accommodate Pump

WHEELBASE RANGE 146" (370cm) Through and Including 195" (495cm)

AXLE, FRONT NON-DRIVING {Dana Spicer E-1462W} Wide Track, I-Beam Type, 14,000-lb Capacity

SPRINGS, FRONT AUXILIARY Rubber

SUSPENSION, FRONT, SPRING Multileaf, Shackle Type; 14,000-lb Capacity; with Shock Absorbers, for Reduced Deflection Vocational Use

Includes

: SPRING PINS Rubber Bushings, Maintenance-Free

Notes

: The following features should be considered when calculating Front GAWR: Front Axles; Front Suspension; Brake System; Brakes, Front Air Cam: Wheels: Tires.

BRAKE SYSTEM, AIR Dual System for Straight Truck Applications

Includes

- : BRAKE LINES Color and Size Coded Nylon
- : DRAIN VALVE Twist-Type
- : GAUGE, AIR PRESSURE (2) Air 1 and Air 2 Gauges; Located in Instrument Cluster
- : PARKING BRAKE CONTROL Yellow Knob, Located on Instrument Panel
- : PARKING BRAKE VALVE For Truck
- : QUICK RELEASE VALVE On Rear Axle for Spring Brake Release: 1 for 4x2, 2 for 6x4
- : SLACK ADJUSTERS, FRONT Automatic
- : SLACK ADJUSTERS, REAR Automatic
- : SPRING BRAKE MODULATOR VALVE R-7 for 4x2, SR-7 with relay valve for 6x4/8x6

Notes

: Rear Axle is Limited to 23,000-lb GAWR with Code 04091 BRAKE SYSTEM, AIR and Standard Rear Air Cam Brakes Regardless of Axle/Suspension Ordered

DRAIN VALVE {Bendix DV-2} Automatic, with Heater, for Air Tank

Includes

: DRAIN VALVE Mounted in Wet Tank

AIR BRAKE ABS (Bendix AntiLock Brake System) Full Vehicle Wheel Control System (4-Channel) with Automatic Traction Control

AIR DRYER (Bendix AD-IP) with Heater

<u>Includes</u>

: AIR DRYER LOCATION Inside Left Rail, Back of Cab

BRAKE CHAMBERS, FRONT AXLE (Bendix) 20 SqIn

BRAKE CHAMBERS, REAR AXLE {Bendix EverSure} 30/30 Spring Brake

BRAKES, FRONT, AIR CAM S-Cam; 16.5" x 5.0"; Includes 20 Sq. In. Long Stroke Brake Chambers

Notes

: The following features should be considered when calculating Front GAWR: Front Axles; Front Suspension; Brake System; Brakes, Front Air Cam; Wheels; Tires.

Description

BRAKES, REAR, AIR CAM S-Cam; 16.5" x 7.0"; Includes 30/30 Sq.In. Long Stroke Brake Chamber and Spring Actuated Parking Brake

Notes

: The following features should be considered when calculating Rear GAWR: Rear Axles; Rear Suspension; Brake System; Brakes, Rear Air Cam; Brake Shoes, Rear; Special Rating, GAWR; Wheels; Tires.

AIR COMPRESSOR (Bendix Tu-Flo 550) 13.2 CFM Capacity

AIR TANK LOCATION (2) Mounted 25" Back of Cab, Outside Right Rail, with Ground Clearance

STEERING COLUMN Tilting and Telescoping

STEERING WHEEL 2-Spoke, 18" Dia., Black

STEERING GEAR (Sheppard M100) Power

EXHAUST SYSTEM Switchback Horizontal Aftertreatment Device, Frame Mounted Right Side Under Cab; Includes Single Vertical Tail Pipe, Frame Mounted Right Side Back of Cab, for Improved Ground Clearance

TAIL PIPE (1) Turnback Type, Bright, for Single Exhaust

SWITCH, FOR EXHAUST 2 Position, Lighted & Latching, On/Off Type, Mounted in IP, Inhibits Diesel Particulate Filter Regeneration as Long as Switch is in On Position

ELECTRICAL SYSTEM 12-Volt, Standard Equipment

Includes

- : DATA LINK CONNECTOR For Vehicle Programming and Diagnostics In Cab
- : HAZARD SWITCH Push On/Push Off, Located on Top of Steering Column Cover
- : HEADLIGHT DIMMER SWITCH Integral with Turn Signal Lever
- : HEADLIGHTS (2) Sealed Beam, Round, with Chrome Plated Bezels
- : JUMP START STUD Located on Positive Terminal of Outermost Battery
- : PARKING LIGHT Integral with Front Turn Signal and Rear Tail Light
- : STARTER SWITCH Electric, Key Operated
- : STOP, TURN, TAIL & B/U LIGHTS Dual, Rear, Combination with Reflector
- : TURN SIGNAL SWITCH Self-Cancelling for Trucks, Manual Cancelling for Tractors, with Lane Change Feature
- : WINDSHIELD WIPER SWITCH 2-Speed with Wash and Intermittent Feature (5 Pre-Set Delays), Integral with Turn Signal Lever
- : WINDSHIELD WIPERS Single Motor, Electric, Cowl Mounted
- : WIRING, CHASSIS Color Coded and Continuously Numbered

HORN, ELECTRIC (2) Disc Style

POWER SOURCE Cigar Type Receptacle without Plug and Cord

ALTERNATOR {Leece-Neville AVI160P2013} Brush Type; 12 Volt 160 Amp. Capacity, Pad Mount, with Remote Sense

BODY BUILDER WIRING Back of Standard Cab at Left Frame or Under Extended or Crew Cab at Left Frame; Includes Sealed Connectors for Tail/Amber Turn/Marker/ Backup/Accessory Power/Ground and Sealed Connector for Stop/Turn

BATTERY SYSTEM {International} Maintenance-Free, (3) 12-Volt 1950CCA Total

RADIO AM/FM/WB/Clock/3MM Auxiliary Input, with Multiple Speakers

AUXILIARY HARNESS 3.0' for Auxiliary Front Head Lights and Turn Signals for Front Plow Applications

BATTERY BOX Steel with Plastic Cover, 18" Wide, 2, 3, or 4 Battery Capacity, Mounted Left Side Back of Cab

JUMP START STUD Remote Mounted

Includes

: JUMP START STUD Mounted to Battery Box

HORN, AIR Black, Single Trumpet, Air Solenoid Operated

BACK-UP ALARM (Preco 1059) Electronic; Solid State, Dual Function, 112 dBA

Description

WINDSHIELD WIPER SPD CONTROL Force Wipers to Slowest Intermittent Speed When Park Brake Set and Wipers Left on for a Predetermined Time

SWITCH, TOGGLE, FOR WORK LIGHT Lighted; on Instrument Panel and Wiring Effects for Customer Furnished Back of Cab Light

HEADLIGHTS Long Life Halogen; for Two Light System

RUNNING LIGHT (2) Daytime

CLEARANCE/MARKER LIGHTS (5) {Truck Lite} Amber LED Lights, Flush Mounted on Cab or Sunshade

TEST EXTERIOR LIGHTS Pre-Trip Inspection will Cycle all Exterior Lamps Except Back-up Lights

HEADLIGHTS ON W/WIPERS Headlights Will Automatically Turn on if Windshield Wipers are turned on

STARTING MOTOR {Delco Remy 38MT Type 300} 12 Volt; less Thermal Over-Crank Protection

INDICATOR, LOW COOLANT LEVEL with Audible Alarm

ALARM, PARKING BRAKE Electric Horn Sounds in Repetitive Manner When Vehicle Park Brake is "NOT" Set, with Ignition "OFF" and any Door Opened

CIRCUIT BREAKERS Manual-Reset (Main Panel) SAE Type III with Trip Indicators, Replaces All Fuses

TURN SIGNALS, FRONT Includes LED Side Turn Lights Mounted on Fender

FENDER EXTENSIONS Rubber

INSULATION, UNDER HOOD for Sound Abatement

GRILLE Stationary, Chrome

INSULATION, SPLASH PANELS for Sound Abatement

BUG SCREEN Mounted Behind Grille

FRONT END Tilting, Fiberglass, with Three Piece Construction; for WorkStar

PAINT SCHEMATIC, PT-1 Single Color, Design 100

Includes

: PAINT SCHEMATIC ID LETTERS "GM"

PAINT TYPE Base Coat/Clear Coat, 1-2 Tone

PAINT CLASS Premium Color

OVER THE AIR PROGRAMMING for Navistar or International Engines

PROMOTIONAL PACKAGE Government and Municipal Silver Package; Two Year Limited Subscription of On-Command Service Information (Formerly Fleet ISIS), and On-Command Parts Information (Formerly Fleet Parts Catalog), Requires Specific Feature Combinations

CLUTCH Omit Item (Clutch & Control)

ANTI-FREEZE Red, Extended Life Coolant; To -40 Degrees F/ -40 Degrees C, Freeze Protection

PTO EFFECTS, ENGINE FRONT Less PTO Unit, Includes Adapter Plate on Engine Front Mounted

BLOCK HEATER, ENGINE {Phillips} 120V/1250W

Includes

: BLOCK HEATER SOCKET Receptacle Type; Mounted below Drivers Door

ENGINE, DIESEL {Navistar N9} EPA 2010, SCR, 315 HP @ 2000 RPM, 950 lb-ft Torque @ 1200 RPM, 2200 RPM Governed Speed, 315 Peak HP (Max)

<u>Includes</u>

Description

- : AIR COMPRESSOR AIR SUPPLY LINE Naturally-Aspirated (Air Brake Chassis Only)
- : COLD STARTING EQUIPMENT Intake Manifold Electric Grid Heater with Engine ECM Control
- : CRUISE CONTROL Electronic; Controls Integral to Steering Wheel
- : ENGINE OIL DRAIN PLUG Magnetic
- : ENGINE SHUTDOWN Electric, Key Operated
- : FUEL FILTER Included with Fuel/Water Separator
- : GOVERNOR Electronic
- : OIL FILTER, ENGINE Spin-On Type
- : WET TYPE CYLINDER SLEEVES

FAN DRIVE (Horton Drivemaster Polar Extreme) Direct Drive Type, Two Speed, with Residual Torque Device for Disengaged Fan Speed

Includes

: FAN Nylon

RADIATOR Aluminum, Cross Flow, Series System; 1228 Sqln Core and 648 Sqln Charge Air Cooler

AIR CLEANER Dual Element, with Integral Snow Valve and In-Cab Control

Includes

: GAUGE, AIR CLEANER RESTRICTION Air Cleaner Mounted

FEDERAL EMISSIONS (Navistar N9 & N10) EPA, OBD and GHG Certified for Calendar Year 2017

THROTTLE, HAND CONTROL Engine Speed Control; Electronic, Stationary, Variable Speed; Mounted on Steering Wheel

ENGINE CONTROL, REMOTE MOUNTED Provision for; Includes Wiring for Body Builder Installation of PTO Controls; with Ignition Switch Control for MaxxForce and Navistar post 2007 Emissions Electronic Engines

EMISSION COMPLIANCE Federal, Does Not Comply with California Clean Air Idle Regulations

TRANSMISSION, AUTOMATIC {Allison 3000_RDS_P} 5th Generation Controls; Close Ratio, 6-Speed, with Double Overdrive; On/Off Hwy; Includes Oil Level Sensor, with PTO Provision, Less Retarder, with 80,000-lb GVW & GCW Max.

OIL COOLER, AUTO TRANSMISSION (Modine) Water to Oil Type

TRANSMISSION SHIFT CONTROL (Allison) Push-Button Type; for Allison 3000 & 4000 Series Transmission

TRANSMISSION OIL Synthetic; 29 thru 42 Pints

ALLISON SPARE INPUT/OUTPUT for Rugged Duty Series (RDS); General Purpose Trucks, Construction

TRANSMISSION TCM LOCATION Located Inside Cab

SHIFT CONTROL PARAMETERS Allison 3000 or 4000 Series Transmissions, 5th Generation Controls, Performance Programming

PTO LOCATION Left Side of Transmission

AXLE, REAR, SINGLE {Dana Spicer S23-170D} Single Reduction, 23,000-lb Capacity, Driver Controlled Locking Differential, R Wheel Ends . Gear Ratio: 4.78

Includes

: REAR AXLE DRAIN PLUG (1) Magnetic, For Single Rear Axle

Notes

- : The following features should be considered when calculating Rear GAWR: Rear Axles; Rear Suspension; Brake System; Brakes, Rear Air Cam; Brake Shoes, Rear; Special Rating, GAWR; Wheels; Tires.
- : When Specifying Axle Ratio, Check Performance Guidelines and TCAPE for Startability and Performance

SUSPENSION, RR, SPRING, SINGLE Vari-Rate; 31,000-lb Capacity, Includes 4500-lb Capacity Multileaf Auxiliary

Notes

: The following features should be considered when calculating Rear GAWR: Rear Axles; Rear Suspension; Brake System; Brakes, Rear Axles; Rear Axles; Rear Suspension; Brake System; Brakes, Rear Axles; Rear Axles; Rear Suspension; Brake System; Brakes, Rear Axles; Rear Axles; Rear Suspension; Brake System; Brakes, Rear Axles; Rear Axles; Rear Suspension; Brake System; Brakes, Rear Axles; Rear

SHOCK ABSORBERS, REAR (2)

AXLE, REAR, LUBE {EmGard FE-75W-90} Synthetic Oil; 30 thru 39.99 Pints

DEF TANK 9.5 U.S. Gal. 35.9L Capacity, Frame Mounted Outside Left Rail, Under Cab

FUEL/WATER SEPARATOR with Thermostatic Fuel Temperature Controlled Electric Heater, and Filter Restriction/Change Indicator, Includes Standard Equipment Water-in-Fuel Sensor

FUEL TANK Top Draw; Non-Polished Aluminum, 26" Diam., 70 U.S. Gal., 265 L Capacity Mounted Left Side, Under Cab

CAB Conventional

Includes

- : ARM REST (2) Molded Plastic; One Each Door
- : COAT HOOK, CAB Located on Rear Wall, Centered Above Rear Window
- : CUP HOLDERS Two Cup Holders, Located in Lower Center of Instrument Panel
- : DOME LIGHT, CAB Rectangular, Door Activated and Push On-Off at Light Lens, Timed Theater Dimming, Integral to Console, Center Mounted
- : GLASS, ALL WINDOWS Tinted
- : GRAB HANDLE, CAB INTERIOR (1) "A" Pillar Mounted, Passenger Side
- : GRAB HANDLE, CAB INTERIOR (2) Front of "B" Pillar Mounted, One Each Side
- : INTERIOR SHEET METAL Upper Door (Above Window Ledge) Painted Exterior Color
- : STEP (4) Two Steps Per Door

GRAB HANDLE, CAB INTERIOR (2) Safety Yellow

GAUGE CLUSTER English with English Electronic Speedometer

Includes

- : GAUGE CLUSTER (6) Engine Oil Pressure (Electronic), Water Temperature (Electronic), Fuel (Electronic), Tachometer (Electronic), Voltmeter, Washer Fluid Level
- : ODOMETER DISPLAY, Miles, Trip Miles, Engine Hours, Trip Hours, Fault Code Readout
- : WARNING SYSTEM Low Fuel, Low Oil Pressure, High Engine Coolant Temp, and Low Battery Voltage (Visual and Audible)

GAUGE, OIL TEMP, AUTO TRANS, for Allison Transmission

IP CLUSTER DISPLAY On Board Diagnostics Display of Fault Codes in Gauge Cluster

GAUGE, DEF FLUID LEVEL

SEAT, DRIVER (National 2000) Air Suspension, High Back with Integral Headrest, Cloth, Isolator, 1 Chamber Lumbar, 2 Position Front Cushion Adjust, -3 to +14 Degree Back Angle Adjust

Includes

: SEAT BELT 3-Point, Lap and Shoulder Belt Type

MIRROR, CONVEX, LOOK DOWN {Lang Mekra} Right Side; 6" x 10 1/4", with Bright Finish

MIRRORS (2) {Lang Mekra} Styled; Rectangular, Power Both Sides, Thermostatically Controlled Heated Heads, Clearance Lights LED, Bright Finish Heads & Brackets, Breakaway Type, 7.09" x 15.75" & Integral Convex Both Sides, 102" Inside Spacing

GRAB HANDLE Chrome; Towel Bar Type with Anti-Slip Rubber Inserts; for Cab Entry Mounted Left Side Only at "B" Pillar

MIRROR, CONVEX, HOOD MOUNTED (2) {Lang Mekra} Bright, Heated, Left and Right Sides 7.44" Sq

SEAT, PASSENGER (National) Non Suspension, High Back, Fixed Back, Integral Headrest, Cloth

SEAT BELT All Orange; 1 to 3

AIR CONDITIONER (Blend-Air) with Integral Heater & Defroster

Includes

- : HEATER HOSES Premium
- : HOSE CLAMPS, HEATER HOSE Mubea Constant Tension Clamps
- : REFRIGERANT Hydrofluorocarbon HFC-134A

INSTRUMENT PANEL Center Section, Ergonomic Panel

HVAC FRESH AIR FILTER

CAB INTERIOR TRIM Premium

Includes

- : "A" PILLAR COVER Molded Plastic
- : CAB INTERIOR TRIM PANELS Cloth Covered Molded Plastic, Full Height; All Exposed Interior Sheet Metal is Covered Except for the Following: with a Two-Man Passenger Seat or with a Full Bench Seat the Back Panel is Completely Void of Covering
- : CAB SOUND INSULATION Includes Dash and Engine Cover Insulators
- : CAB, INTERIOR TRIM, CLOSEOUT Lower Dash Closeout Panel; Molded Plastic; Under Instrument Panel Driver Side
- : CONSOLE, OVERHEAD Molded Plastic; With Dual Storage Pockets with Retainer Nets, CB Radio Pocket, Speakers, and Reading Lights
- : COURTESY LIGHT (2) Mounted In Front Map Pocket Left and Right Side
- : DOOR TRIM PANELS with Cloth Insert on Bolster Driver and Passenger Doors
- : FLOOR COVERING Rubber, Black
- : GAUGE, TEMPERATURE, AMBIENT Includes Wiring and Sensor With Display Unit Mounted in Cluster
- : HEADLINER Soft Padded Cloth
- : INSTRUMENT PANEL TRIM Molded Plastic with Black Center Section
- : STORAGE POCKET, DOOR (2) Molded Plastic (Carpet Texture), Full-Length; Driver and Passenger Doors
- : SUN VISOR (3) Padded Vinyl: 2 Moveable (Front-to-Side) Primary Visors, Driver Side with Vanity Mirror and Toll Ticket Strap, plus 1 Auxiliary Visor (Front Only), Driver Side

CAB REAR SUSPENSION Air Bag Type

WINDSHIELD WIPER BLADES Snow Type

WHEELS, FRONT (Accuride 28828) DISC; 22.5x8.25 Rims, Powder Coat Steel, 2-Hand Hole, 10-Stud, 285.75mm BC, Hub-Piloted, Flanged Nut, with .472" Thick Increased Capacity Disc and with Steel Hubs

WHEELS, REAR {Accuride 28828} DUAL DISC; 22.5x8.25 Rims, Powder Coat Steel, 2-Hand Hole, 10-Stud, 285.75mm BC, Hub-Piloted, Flanged Nut, with .472" Thick Increased Capacity Disc and with Steel Hubs

BDY INTG, REMOTE POWER MODULE Mounted Inside Cab behind Driver Seat; Up to 6 Outputs & 6 Inputs, Max. 20 amp. per Channel, Max. 80 amp Total (Includes 1 Switch Pack with Latched Switches)

BDY INTG, PTO ACCOMMODATION for Electric over Hydraulic PTO, Does Not Include Solenoids, with Latched Switch Mounted on Dash Includes Audible Alarm and Indicator Light in Gauge Cluster (Requires 1 Remote Power Module input & 1 output)

- (2) TIRE, FRONT 11R22.5 Load Range G HSR2 (CONTINENTAL), 498 rev/mile, 75 MPH, All-Position
- (4) TIRE, REAR 11R22.5 Load Range G HDR2 (CONTINENTAL), 491 rev/mile, 75 MPH, Drive

Cab schematic 100GM

Location 1: 4017, Dark Safety Yellow (Prem)

Chassis schematic N/A

Services Section:

WARRANTY Standard for WorkStar 7300/7400 (4x2, 4x4, 6x4, 6x6), Effective with Vehicles Built January 2, 2015 or Later, CTS-2002U

SERVICES, TOWING {Navistar} Service Call to 36-Month/Unlimited Mileage to the Nearest Navistar Dealer for Navistar Warrantable Failure as Contract Defined; Includes Engine Failure if Supplier Declines Tow Coverage & ESC Supplied thru Navistar; \$550 (USA) Maximum Benefit per Incident

Financial Summary 2018 7400 SFA 4X2 (SA525)

(US DOLLAR)

<u>Description</u>		<u>Price</u>
Total Factory List Price Including Options:		\$124,585.00
Total Preparation And Delivery:		\$3,000.00
Freight	\$2,200.00	
Total Freight:		\$2,200.00
Total Factory List Price Including Freight:		\$129,785.00
Less Customer Allowance:		(\$37,882.00)
Total Vehicle Price:		\$91,903.00
Total Sale Price:		\$91,903.00
Total Per Vehicle Sales Price:		\$91,903.00
Net Sales Price:		\$91,903.00

Thank you for the opportunity to offer our quotation for your equipment needs. We look forward to your acceptance of this proposal. All prices are firm for thirty days from the date of this quotation. Prices are subject to revision after this date. Payment terms are C.O.D. No credit card payments will be accepted.

Pricing may be subject to federal, state, local taxes and surcharges at time of invoicing.

Despite all efforts by McCandless Truck Center LLC to meet delivery dates, certain contingencies which cannot be foreseen or guarded against may cause delays in production and delivery. Customer agrees that McCandless Truck Center, LLC shall not be held liable for any damages for delays in delivery.

Approved by Seller:	Accepted by Purchaser:
Official Title and Date	Firm or Business Name
Authorized Signature	Authorized Signature and Date
This proposal is not binding upon the seller without Seller's Authorized Signature	
	Official Title and Date

The TOPS FET calculation is an estimate for reference purposes only. The seller or retailer is responsible for calculating and reporting/paying appropriate FET to the IRS.

8

INTERNATIONAL® June 15, 2017

Prepared For:

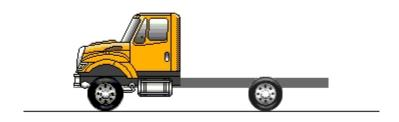
DENVER INTERNATIONAL AIRPORT

VICTOR LOVATO 27500 E 80th Ave. Denver, CO 80249-6365 (303)342 - 2885

Reference ID: CDOT #311000483

Presented By:
MCCANDLESS TRUCK CENTER LLC
Ron Wasinger
16704 EAST 32ND AVENUE
AURORA CO 80011 (303)739-9900

EXHIBIT E



Model Profile 2018 7300 SFA 4X2 (SA515)

MISSION: Requested GVWR: 33000. Calc. GVWR: 25999

Calc. Geared Speed: 87.8 MPH

Wheelbase: 160.00, CA: 85.00, Axle to Frame: 63.00

ENGINE, DIESEL: {Cummins B6.7 260} EPA 2017, 260 HP @ 2400 RPM, 660 lb-ft Torque @ 1600 RPM, 2600 RPM

Governed Speed, 260 Peak HP (Max)

TRANSMISSION, AUTOMATIC: {Allison 3000_RDS_P} 5th Generation Controls; Close Ratio, 6-Speed, with Double Overdrive;

On/Off Hwy; Includes Oil Level Sensor, with PTO Provision, Less Retarder, with 80,000-lb GVW

& GCW Max.

CLUTCH: Omit Item (Clutch & Control)

AXLE, FRONT NON-DRIVING: {Dana Spicer E-1202W} Wide Track, I-Beam Type, 12,000-lb Capacity

AXLE, REAR, SINGLE: {Dana Spicer 21060D} Single Reduction, 21,000-lb Capacity, Driver Control Locking Differential,

200 Wheel Ends Gear Ratio: 5.57

CAB: Conventional

TIRE, FRONT: (2) 11R22.5 Load Range G HSR2 (CONTINENTAL), 498 rev/mile, 75 MPH, All-Position TIRE, REAR: (4) 11R22.5 Load Range G HDR2 (CONTINENTAL), 491 rev/mile, 75 MPH, Drive

SUSPENSION, RR, SPRING, SINGLE: Vari-Rate; 20,000-lb Capacity PAINT:

Cab schematic 100GM

Location 1: 4017, Dark Safety Yellow (Prem)

1

Chassis schematic N/A

Description

Base Chassis, Model 7300 SFA 4X2 with 160.00 Wheelbase, 85.00 CA, and 63.00 Axle to Frame.

FRAME RAILS Heat Treated Alloy Steel (120,000 PSI Yield); 10.866" x 3.622" x 0.433" (276.0mm x 92.0mm x 11.1mm); 456.0" (11582mm) Maximum OAL

BUMPER, FRONT Omit Item

FRAME EXTENSION, FRONT Integral; 20" In Front of Grille

CROSSMEMBER, FRONT for Hydraulic Pump, Mounting Flange to Accommodate Pump

WHEELBASE RANGE 146" (370cm) Through and Including 195" (495cm)

AXLE, FRONT NON-DRIVING {Dana Spicer E-1202W} Wide Track, I-Beam Type, 12,000-lb Capacity

Notes

: The following features should be considered when calculating Front GAWR: Front Axles; Front Suspension; Brake System; Brakes, Front Air Cam; Wheels; Tires.

SPRINGS, FRONT AUXILIARY Rubber

SUSPENSION, FRONT, SPRING Parabolic, Taper Leaf; 12,000-lb Capacity; with Shock Absorbers

Includes

: SPRING PINS Rubber Bushings, Maintenance-Free

Notes

: The following features should be considered when calculating Front GAWR: Front Axles; Front Suspension; Brake System; Brakes, Front Air Cam; Wheels; Tires.

BRAKE SYSTEM, AIR Dual System for Straight Truck Applications

Includes

- : BRAKE LINES Color and Size Coded Nylon
- : DRAIN VALVE Twist-Type
- : GAUGE, AIR PRESSURE (2) Air 1 and Air 2 Gauges; Located in Instrument Cluster
- : PARKING BRAKE CONTROL Yellow Knob, Located on Instrument Panel
- : PARKING BRAKE VALVE For Truck
- : QUICK RELEASE VALVE On Rear Axle for Spring Brake Release: 1 for 4x2, 2 for 6x4
- : SLACK ADJUSTERS, FRONT Automatic
- : SLACK ADJUSTERS, REAR Automatic
- : SPRING BRAKE MODULATOR VALVE R-7 for 4x2, SR-7 with relay valve for 6x4/8x6

Notes

: Rear Axle is Limited to 23,000-lb GAWR with Code 04091 BRAKE SYSTEM, AIR and Standard Rear Air Cam Brakes Regardless of Axle/Suspension Ordered

DRAIN VALVE (Bendix DV-2) Automatic, with Heater, for Air Tank

Includes

: DRAIN VALVE Mounted in Wet Tank

AIR BRAKE ABS (Bendix AntiLock Brake System) Full Vehicle Wheel Control System (4-Channel) with Automatic Traction Control

AIR DRYER (Bendix AD-IP) with Heater

Includes

: AIR DRYER LOCATION Inside Left Rail, Back of Cab

BRAKE CHAMBERS, FRONT AXLE (Bendix) 20 SqIn

BRAKE CHAMBERS, REAR AXLE {Bendix EverSure} 30/30 Spring Brake

BRAKES, FRONT, AIR CAM S-Cam; 16.5" x 5.0"; Includes 20 Sq. In. Long Stroke Brake Chambers

Notes

INTERNATIONAL®

Vehicle Specifications 2018 7300 SFA 4X2 (SA515)

June 15, 2017

Description

: The following features should be considered when calculating Front GAWR: Front Axles; Front Suspension; Brake System; Brakes, Front Air Cam; Wheels; Tires.

BRAKES, REAR, AIR CAM S-Cam; 16.5" x 7.0"; Includes 30/30 Sq.In. Long Stroke Brake Chamber and Spring Actuated Parking Brake

Notes

: The following features should be considered when calculating Rear GAWR: Rear Axles; Rear Suspension; Brake System; Brakes, Rear Axles; Rear Axles; Rear Suspension; Brake System; Brakes, Rear Axles; Rear Axles; Rear Suspension; Brake System; Brakes, Rear Axles; Rear Axles; Rear Suspension; Brake System; Brakes, Rear Axles; Rear Axles; Rear Suspension; Brake System; Brakes, Rear Axles; Rear

AIR COMPRESSOR (Cummins) 18.7 CFM Capacity

STEERING COLUMN Tilting and Telescoping

STEERING WHEEL 2-Spoke, 18" Dia., Black

STEERING GEAR (Sheppard M100) Power

AFTERTREATMENT COVER Aluminum

EXHAUST SYSTEM Single Horizontal Aftertreatment Device, Frame Mounted Right Side Under Cab; for Single Short Horizontal Tail Pipe, Frame Mounted Right Side Back of Cab

SWITCH, FOR EXHAUST 2 Position, Lighted & Latching, On/Off Type, Mounted in IP, Inhibits Diesel Particulate Filter Regeneration as Long as Switch is in On Position

ELECTRICAL SYSTEM 12-Volt, Standard Equipment

Includes

- : DATA LINK CONNECTOR For Vehicle Programming and Diagnostics In Cab
- : HAZARD SWITCH Push On/Push Off, Located on Top of Steering Column Cover
- : HEADLIGHT DIMMER SWITCH Integral with Turn Signal Lever
- : HEADLIGHTS (2) Sealed Beam, Round, with Chrome Plated Bezels
- : JUMP START STUD Located on Positive Terminal of Outermost Battery
- : PARKING LIGHT Integral with Front Turn Signal and Rear Tail Light
- : STARTER SWITCH Electric, Key Operated
- : STOP, TURN, TAIL & B/U LIGHTS Dual, Rear, Combination with Reflector
- : TURN SIGNAL SWITCH Self-Cancelling for Trucks, Manual Cancelling for Tractors, with Lane Change Feature
- : WINDSHIELD WIPER SWITCH 2-Speed with Wash and Intermittent Feature (5 Pre-Set Delays), Integral with Turn Signal Lever
- : WINDSHIELD WIPERS Single Motor, Electric, Cowl Mounted
- : WIRING, CHASSIS Color Coded and Continuously Numbered

HORN, ELECTRIC (2) Disc Style

POWER SOURCE Cigar Type Receptacle without Plug and Cord

ALTERNATOR {Leece-Neville AVI160P2013} Brush Type; 12 Volt 160 Amp. Capacity, Pad Mount, with Remote Sense

BODY BUILDER WIRING Back of Standard Cab at Left Frame or Under Extended or Crew Cab at Left Frame; Includes Sealed Connectors for Tail/Amber Turn/Marker/ Backup/Accessory Power/Ground and Sealed Connector for Stop/Turn

BATTERY SYSTEM {International} Maintenance-Free, (3) 12-Volt 1950CCA Total

RADIO AM/FM/WB/Clock/3MM Auxiliary Input, with Multiple Speakers

AUXILIARY HARNESS 3.0' for Auxiliary Front Head Lights and Turn Signals for Front Plow Applications

BATTERY BOX Steel with Plastic Cover, 18" Wide, 2, 3, or 4 Battery Capacity, Mounted Left Side Back of Cab

JUMP START STUD Remote Mounted

Includes

: JUMP START STUD Mounted to Battery Box

HORN, AIR Black, Single Trumpet, Air Solenoid Operated

BACK-UP ALARM (Preco 1059) Electronic; Solid State, Dual Function, 112 dBA

Description

WINDSHIELD WIPER SPD CONTROL Force Wipers to Slowest Intermittent Speed When Park Brake Set and Wipers Left on for a Predetermined Time

SWITCH, TOGGLE, FOR WORK LIGHT Lighted; on Instrument Panel and Wiring Effects for Customer Furnished Back of Cab Light

HEADLIGHTS Long Life Halogen; for Two Light System

RUNNING LIGHT (2) Daytime

CLEARANCE/MARKER LIGHTS (5) {Truck Lite} Amber LED Lights, Flush Mounted on Cab or Sunshade

TEST EXTERIOR LIGHTS Pre-Trip Inspection will Cycle all Exterior Lamps Except Back-up Lights

HEADLIGHTS ON W/WIPERS Headlights Will Automatically Turn on if Windshield Wipers are turned on

STARTING MOTOR {Delco Remy 38MT Type 300} 12 Volt; less Thermal Over-Crank Protection

INDICATOR, LOW COOLANT LEVEL with Audible Alarm

ALARM, PARKING BRAKE Electric Horn Sounds in Repetitive Manner When Vehicle Park Brake is "NOT" Set, with Ignition "OFF" and any Door Opened

CIRCUIT BREAKERS Manual-Reset (Main Panel) SAE Type III with Trip Indicators, Replaces All Fuses

TURN SIGNALS, FRONT Includes LED Side Turn Lights Mounted on Fender

FENDER EXTENSIONS Rubber

LOGOS EXTERIOR, ENGINE Badges

INSULATION, UNDER HOOD for Sound Abatement

GRILLE Stationary, Chrome

INSULATION, SPLASH PANELS for Sound Abatement

BUG SCREEN Mounted Behind Grille

FRONT END Tilting, Fiberglass, with Three Piece Construction; for WorkStar

PAINT SCHEMATIC, PT-1 Single Color, Design 100

Includes

: PAINT SCHEMATIC ID LETTERS "GM"

PAINT TYPE Base Coat/Clear Coat, 1-2 Tone

PAINT CLASS Premium Color

OVER THE AIR PROGRAMMING for Cummins Engines

SPECIAL RATING, GVWR Limited to 25,999-lb GVWR

PROMOTIONAL PACKAGE Government and Municipal Silver Package; Two Year Limited Subscription of On-Command Service Information (Formerly Fleet ISIS), and On-Command Parts Information (Formerly Fleet Parts Catalog), Requires Specific Feature Combinations

CLUTCH Omit Item (Clutch & Control)

ANTI-FREEZE Red, Extended Life Coolant; To -40 Degrees F/ -40 Degrees C, Freeze Protection

BLOCK HEATER, ENGINE 120V/1000W, for Cummins ISB/B6.7/ISL/L9 Engines

PTO EFFECTS, ENGINE FRONT Less PTO Unit, Includes Adapter Plate on Engine Front Mounted

ENGINE, DIESEL {Cummins B6.7 260} EPA 2017, 260 HP @ 2400 RPM, 660 lb-ft Torque @ 1600 RPM, 2600 RPM Governed Speed, 260 Peak HP (Max)

4

VENDOR WARRANTY, ENGINE (Cummins) B6.7 Engine, 3-Year Unlimited Miles Standard Warranty

INTERNATIONAL®

Vehicle Specifications 2018 7300 SFA 4X2 (SA515)

June 15, 2017

Description

FAN DRIVE (Horton Drivemaster) Direct Drive Type, Two Speed with Residual Torque Device for Disengaged Fan Speed

Includes

: FAN Nylon

RADIATOR Cross Flow, Series System; 1228 Sqln Aluminum Radiator Core and 1167 Sqln Charge Air Cooler

Includes

- : DEAERATION SYSTEM with Surge Tank
- : HOSE CLAMPS, RADIATOR HOSES Gates Shrink Band Type; Thermoplastic Coolant Hose Clamps
- : RADIATOR HOSES Premium, Rubber

AIR CLEANER Dual Element, with Integral Snow Valve and In-Cab Control

Includes

: GAUGE, AIR CLEANER RESTRICTION Air Cleaner Mounted

THROTTLE, HAND CONTROL Engine Speed Control; Electronic, Stationary, Variable Speed; Mounted on Steering Wheel

EMISSION COMPLIANCE Federal, Does Not Comply with California Clean Air Idle Regulations

ENGINE CONTROL, REMOTE MOUNTED Provision for; Includes Wiring for Body Builder Installation of PTO Controls; with Ignition Switch Control for Cummins ISB/B6.7 or ISL/L9 Engines

FEDERAL EMISSIONS (Cummins B6.7) EPA, OBD and GHG Certified for Calendar Year 2017

TRANSMISSION, AUTOMATIC (Allison 3000_RDS_P) 5th Generation Controls; Close Ratio, 6-Speed, with Double Overdrive; On/Off Hwy; Includes Oil Level Sensor, with PTO Provision, Less Retarder, with 80,000-lb GVW & GCW Max.

OIL COOLER, AUTO TRANSMISSION (Modine) Water to Oil Type

TRANSMISSION SHIFT CONTROL (Allison) Push-Button Type; for Allison 3000 & 4000 Series Transmission

TRANSMISSION OIL Synthetic; 29 thru 42 Pints

ALLISON SPARE INPUT/OUTPUT for Rugged Duty Series (RDS); General Purpose Trucks, Construction

TRANSMISSION TCM LOCATION Located Inside Cab

SHIFT CONTROL PARAMETERS Allison 3000 or 4000 Series Transmissions, 5th Generation Controls, Performance Programming

PTO LOCATION Left Side of Transmission

AXLE, REAR, SINGLE {Dana Spicer 21060D} Single Reduction, 21,000-lb Capacity, Driver Control Locking Differential, 200 Wheel Ends . Gear Ratio: 5.57

Includes

: REAR AXLE DRAIN PLUG (1) Magnetic, For Single Rear Axle

Notes

- : The following features should be considered when calculating Rear GAWR: Rear Axles; Rear Suspension; Brake System; Brakes, Rear Axles; Rear Suspension; Brake System; Brakes, Rear Axles; Rear Suspension; Brake System; Brakes, Rear Axles; Rear Axles; Rear Suspension; Brake System; Brakes, Rear Axles; Rear Axles; Rear Suspension; Brake System; Brakes, Rear Axles; Rear Axles; Rear Suspension; Brake System; Brakes, Rear Axles; Rear Axles; Rear Suspension; Brake System; Brakes, Rear Axles; Rear Ax
- : When Specifying Axle Ratio, Check Performance Guidelines and TCAPE for Startability and Performance

SUSPENSION, RR, SPRING, SINGLE Vari-Rate; 20,000-lb Capacity

SPRINGS, REAR AUXILIARY Multileaf; 4,500-lb Capacity

SHOCK ABSORBERS, REAR (2)

AXLE, REAR, LUBE {EmGard FE-75W-90} Synthetic Oil; 1 thru 29.99 Pints

DEF TANK 9.5 U.S. Gal. 35.9L Capacity, Frame Mounted Outside Left Rail, Under Cab

FUEL/WATER SEPARATOR Cummins Supplied on Engine, with 12 Volt DC Heater, with Water-in-Fuel Sensor

FUEL TANK Top Draw; Non-Polished Aluminum, 26" Diam., 70 U.S. Gal., 265 L Capacity Mounted Left Side, Under Cab

Description

CAB Conventional

Includes

- : ARM REST (2) Molded Plastic; One Each Door
- : COAT HOOK, CAB Located on Rear Wall, Centered Above Rear Window
- : CUP HOLDERS Two Cup Holders, Located in Lower Center of Instrument Panel
- : DOME LIGHT, CAB Rectangular, Door Activated and Push On-Off at Light Lens, Timed Theater Dimming, Integral to Console, Center Mounted
- : GLASS, ALL WINDOWS Tinted
- : GRAB HANDLE, CAB INTERIOR (1) "A" Pillar Mounted, Passenger Side
- : GRAB HANDLE, CAB INTERIOR (2) Front of "B" Pillar Mounted, One Each Side
- : INTERIOR SHEET METAL Upper Door (Above Window Ledge) Painted Exterior Color
- : STEP (4) Two Steps Per Door

CAB SIDE EXTENDERS (FAIRINGS) with Integral Grab Handle Left Side

GRAB HANDLE, CAB INTERIOR (2) Safety Yellow

GAUGE CLUSTER English with English Electronic Speedometer

<u>Includes</u>

- : GAUGE CLUSTER (6) Engine Oil Pressure (Electronic), Water Temperature (Electronic), Fuel (Electronic), Tachometer (Electronic), Voltmeter, Washer Fluid Level
- : ODOMETER DISPLAY, Miles, Trip Miles, Engine Hours, Trip Hours, Fault Code Readout
- : WARNING SYSTEM Low Fuel, Low Oil Pressure, High Engine Coolant Temp, and Low Battery Voltage (Visual and Audible)

GAUGE, OIL TEMP, AUTO TRANS, for Allison Transmission

IP CLUSTER DISPLAY On Board Diagnostics Display of Fault Codes in Gauge Cluster

GAUGE, DEF FLUID LEVEL

SEAT, DRIVER {National 2000} Air Suspension, High Back with Integral Headrest, Cloth, Isolator, 1 Chamber Lumbar, 2 Position Front Cushion Adjust, -3 to +14 Degree Back Angle Adjust

Includes

: SEAT BELT 3-Point, Lap and Shoulder Belt Type

MIRROR, CONVEX, LOOK DOWN {Lang Mekra} Right Side; 6" x 10 1/4", with Bright Finish

MIRRORS (2) {Lang Mekra} Styled; Rectangular, Power Both Sides, Thermostatically Controlled Heated Heads, Clearance Lights LED, Bright Finish Heads & Brackets, Breakaway Type, 7.09" x 15.75" & Integral Convex Both Sides, 102" Inside Spacing

GRAB HANDLE Chrome; Towel Bar Type with Anti-Slip Rubber Inserts; for Cab Entry Mounted Left Side Only at "B" Pillar

MIRROR, CONVEX, HOOD MOUNTED (2) {Lang Mekra} Bright, Heated, Left and Right Sides 7.44" Sq

SEAT, PASSENGER (National) Non Suspension, High Back, Fixed Back, Integral Headrest, Cloth

SEAT BELT All Orange; 1 to 3

AIR CONDITIONER (Blend-Air) with Integral Heater & Defroster

Includes

- : HEATER HOSES Premium
- : HOSE CLAMPS, HEATER HOSE Mubea Constant Tension Clamps
- : REFRIGERANT Hydrofluorocarbon HFC-134A

INSTRUMENT PANEL Center Section, Ergonomic Panel

HVAC FRESH AIR FILTER

CAB INTERIOR TRIM Premium

Includes

: "A" PILLAR COVER Molded Plastic

INTERNATIONAL®

Vehicle Specifications 2018 7300 SFA 4X2 (SA515)

June 15, 2017

Description

- : CAB INTERIOR TRIM PANELS Cloth Covered Molded Plastic, Full Height; All Exposed Interior Sheet Metal is Covered Except for the Following: with a Two-Man Passenger Seat or with a Full Bench Seat the Back Panel is Completely Void of Covering
- : CAB SOUND INSULATION Includes Dash and Engine Cover Insulators
- : CAB, INTERIOR TRIM, CLOSEOUT Lower Dash Closeout Panel; Molded Plastic; Under Instrument Panel Driver Side
- : CONSOLE, OVERHEAD Molded Plastic; With Dual Storage Pockets with Retainer Nets, CB Radio Pocket, Speakers, and Reading Lights
- : COURTESY LIGHT (2) Mounted In Front Map Pocket Left and Right Side
- : DOOR TRIM PANELS with Cloth Insert on Bolster Driver and Passenger Doors
- : FLOOR COVERING Rubber, Black
- : GAUGE, TEMPERATURE, AMBIENT Includes Wiring and Sensor With Display Unit Mounted in Cluster
- : HEADLINER Soft Padded Cloth
- : INSTRUMENT PANEL TRIM Molded Plastic with Black Center Section
- : STORAGE POCKET, DOOR (2) Molded Plastic (Carpet Texture), Full-Length; Driver and Passenger Doors
- : SUN VISOR (3) Padded Vinyl: 2 Moveable (Front-to-Side) Primary Visors, Driver Side with Vanity Mirror and Toll Ticket Strap, plus 1 Auxiliary Visor (Front Only), Driver Side

CAB REAR SUSPENSION Air Bag Type

WINDSHIELD WIPER BLADES Snow Type

WHEELS, FRONT (Accuride 28828) DISC; 22.5x8.25 Rims, Powder Coat Steel, 2-Hand Hole, 10-Stud, 285.75mm BC, Hub-Piloted, Flanged Nut, with .472" Thick Increased Capacity Disc and with Steel Hubs

WHEELS, REAR (Accuride 28828) DUAL DISC; 22.5x8.25 Rims, Powder Coat Steel, 2-Hand Hole, 10-Stud, 285.75mm BC, Hub-Piloted, Flanged Nut, with .472" Thick Increased Capacity Disc and with Steel Hubs

BDY INTG, REMOTE POWER MODULE Mounted Inside Cab behind Driver Seat; Up to 6 Outputs & 6 Inputs, Max. 20 amp. per Channel, Max. 80 amp Total (Includes 1 Switch Pack with Latched Switches)

BDY INTG, PTO ACCOMMODATION for Electric over Hydraulic PTO, Does Not Include Solenoids, with Latched Switch Mounted on Dash Includes Audible Alarm and Indicator Light in Gauge Cluster (Requires 1 Remote Power Module input & 1 output)

- (2) TIRE, FRONT 11R22.5 Load Range G HSR2 (CONTINENTAL), 498 rev/mile, 75 MPH, All-Position
- (4) TIRE, REAR 11R22.5 Load Range G HDR2 (CONTINENTAL), 491 rev/mile, 75 MPH, Drive

Cab schematic 100GM

Location 1: 4017, Dark Safety Yellow (Prem)

Chassis schematic N/A

Services Section:

WARRANTY Standard for WorkStar 7300/7400 (4x2, 4x4, 6x4, 6x6), Effective with Vehicles Built January 2, 2015 or Later, CTS-2002U

SERVICES, TOWING {Navistar} Service Call to 36-Month/Unlimited Mileage to the Nearest Navistar Dealer for Navistar Warrantable Failure as Contract Defined; Includes Engine Failure if Supplier Declines Tow Coverage & ESC Supplied thru Navistar; \$550 (USA) Maximum Benefit per Incident

Financial Summary 2018 7300 SFA 4X2 (SA515)

(US DOLLAR)

<u>Description</u>		<u>Price</u>
Total Factory List Price Including Options:		\$115,053.00
Total Preparation And Delivery:		\$2,800.00
Freight	\$2,075.00	
Total Freight:		\$2,075.00
Total Factory List Price Including Freight:		\$119,928.00
Less Customer Allowance:		(\$32,465.00)
Total Vehicle Price:		\$87,463.00
Total Sale Price:		\$87,463.00
Total Per Vehicle Sales Price:		\$87,463.00
Net Sales Price:		\$87,463.00

Thank you for the opportunity to offer our quotation for your equipment needs. We look forward to your acceptance of this proposal. All prices are firm for thirty days from the date of this quotation. Prices are subject to revision after this date. Payment terms are C.O.D. No credit card payments will be accepted.

Pricing may be subject to federal, state, local taxes and surcharges at time of invoicing.

Despite all efforts by McCandless Truck Center LLC to meet delivery dates, certain contingencies which cannot be foreseen or guarded against may cause delays in production and delivery. Customer agrees that McCandless Truck Center, LLC shall not be held liable for any damages for delays in delivery.

Approved by Seller:	Accepted by Purchaser:
Official Title and Date	Firm or Business Name
Authorized Signature	Authorized Signature and Date
This proposal is not binding upon the seller without Seller's Authorized Signature	
	Official Title and Date

The TOPS FET calculation is an estimate for reference purposes only. The seller or retailer is responsible for calculating and reporting/paying appropriate FET to the IRS.

8

INTERNATIONAL® June 15, 2017

Prepared For:

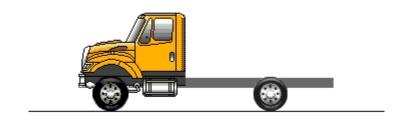
DENVER INTERNATIONAL AIRPORT

VICTOR LOVATO 27500 E 80th Ave. Denver, CO 80249-6365 (303)342 - 2885

Reference ID: CDOT #311000483

Presented By:
MCCANDLESS TRUCK CENTER LLC
Ron Wasinger
16704 EAST 32ND AVENUE
AURORA CO 80011 (303)739-9900

EXHIBIT F



Model Profile 2018 7300 SFA 4X2 (SA515)

MISSION: Requested GVWR: 33000. Calc. GVWR: 36220

Calc. Geared Speed: 87.8 MPH

Wheelbase: 160.00, CA: 85.00, Axle to Frame: 63.00

ENGINE, DIESEL: {Cummins B6.7 300} EPA 2017, 300 HP @ 2600 RPM, 660 lb-ft Torque @ 1600 RPM, 2600 RPM

Governed Speed, 300 Peak HP (Max)

TRANSMISSION, AUTOMATIC: {Allison 3000_RDS_P} 5th Generation Controls; Close Ratio, 6-Speed, with Double Overdrive;

On/Off Hwy; Includes Oil Level Sensor, with PTO Provision, Less Retarder, with 80,000-lb GVW

& GCW Max.

CLUTCH: Omit Item (Clutch & Control)

AXLE, FRONT NON-DRIVING: {Dana Spicer E-1462W} Wide Track, I-Beam Type, 14,000-lb Capacity

AXLE, REAR, SINGLE: {Dana Spicer S23-170D} Single Reduction, 23,000-lb Capacity, Driver Controlled Locking

Differential, R Wheel Ends Gear Ratio: 5.57

CAB: Conventional

TIRE, FRONT: (2) 11R22.5 Load Range H HSC1 (CONTINENTAL), 496 rev/mile, 75 MPH, All-Position TIRE, REAR: (4) 11R22.5 Load Range G HDR2 (CONTINENTAL), 491 rev/mile, 75 MPH, Drive

SUSPENSION, RR, SPRING, SINGLE: Vari-Rate; 23,500-lb Capacity PAINT:

Cab schematic 100GM

Location 1: 4017, Dark Safety Yellow (Prem)

1

Chassis schematic N/A

Description

Base Chassis, Model 7300 SFA 4X2 with 160.00 Wheelbase, 85.00 CA, and 63.00 Axle to Frame.

FRAME RAILS Heat Treated Alloy Steel (120,000 PSI Yield); 10.866" x 3.622" x 0.433" (276.0mm x 92.0mm x 11.1mm); 456.0" (11582mm) Maximum OAL

BUMPER, FRONT Omit Item

FRAME EXTENSION, FRONT Integral; 20" In Front of Grille

CROSSMEMBER, FRONT for Hydraulic Pump, Mounting Flange to Accommodate Pump

WHEELBASE RANGE 146" (370cm) Through and Including 195" (495cm)

AXLE, FRONT NON-DRIVING {Dana Spicer E-1462W} Wide Track, I-Beam Type, 14,000-lb Capacity

SPRINGS, FRONT AUXILIARY Rubber

SUSPENSION, FRONT, SPRING Multileaf, Shackle Type; 14,000-lb Capacity; with Shock Absorbers, for Reduced Deflection Vocational Use

Includes

: SPRING PINS Rubber Bushings, Maintenance-Free

Notes

: The following features should be considered when calculating Front GAWR: Front Axles; Front Suspension; Brake System; Brakes, Front Air Cam; Wheels; Tires.

BRAKE SYSTEM, AIR Dual System for Straight Truck Applications

Includes

- : BRAKE LINES Color and Size Coded Nylon
- : DRAIN VALVE Twist-Type
- : GAUGE, AIR PRESSURE (2) Air 1 and Air 2 Gauges; Located in Instrument Cluster
- : PARKING BRAKE CONTROL Yellow Knob, Located on Instrument Panel
- : PARKING BRAKE VALVE For Truck
- : QUICK RELEASE VALVE On Rear Axle for Spring Brake Release: 1 for 4x2, 2 for 6x4
- : SLACK ADJUSTERS, FRONT Automatic
- : SLACK ADJUSTERS, REAR Automatic
- : SPRING BRAKE MODULATOR VALVE R-7 for 4x2, SR-7 with relay valve for 6x4/8x6

Notes

: Rear Axle is Limited to 23,000-lb GAWR with Code 04091 BRAKE SYSTEM, AIR and Standard Rear Air Cam Brakes Regardless of Axle/Suspension Ordered

DRAIN VALVE {Bendix DV-2} Automatic, with Heater, for Air Tank

Includes

: DRAIN VALVE Mounted in Wet Tank

AIR BRAKE ABS (Bendix AntiLock Brake System) Full Vehicle Wheel Control System (4-Channel) with Automatic Traction Control

AIR DRYER (Bendix AD-IP) with Heater

<u>Includes</u>

: AIR DRYER LOCATION Inside Left Rail, Back of Cab

BRAKE CHAMBERS, FRONT AXLE (Bendix) 20 SqIn

BRAKE CHAMBERS, REAR AXLE {Bendix EverSure} 30/30 Spring Brake

BRAKES, FRONT, AIR CAM S-Cam; 16.5" x 5.0"; Includes 20 Sq. In. Long Stroke Brake Chambers

Notes

: The following features should be considered when calculating Front GAWR: Front Axles; Front Suspension; Brake System; Brakes, Front Air Cam; Wheels; Tires.

Description

BRAKES, REAR, AIR CAM S-Cam; 16.5" x 7.0"; Includes 30/30 Sq.In. Long Stroke Brake Chamber and Spring Actuated Parking Brake

Notes

: The following features should be considered when calculating Rear GAWR: Rear Axles; Rear Suspension; Brake System; Brakes, Rear Air Cam; Brake Shoes, Rear; Special Rating, GAWR; Wheels; Tires.

AIR COMPRESSOR (Cummins) 18.7 CFM Capacity

STEERING COLUMN Tilting and Telescoping

STEERING WHEEL 2-Spoke, 18" Dia., Black

STEERING GEAR (Sheppard M100) Power

AFTERTREATMENT COVER Aluminum

EXHAUST SYSTEM Single Horizontal Aftertreatment Device, Frame Mounted Right Side Under Cab; for Single Short Horizontal Tail Pipe, Frame Mounted Right Side Back of Cab

SWITCH, FOR EXHAUST 2 Position, Lighted & Latching, On/Off Type, Mounted in IP, Inhibits Diesel Particulate Filter Regeneration as Long as Switch is in On Position

ELECTRICAL SYSTEM 12-Volt, Standard Equipment

Includes

- : DATA LINK CONNECTOR For Vehicle Programming and Diagnostics In Cab
- : HAZARD SWITCH Push On/Push Off, Located on Top of Steering Column Cover
- : HEADLIGHT DIMMER SWITCH Integral with Turn Signal Lever
- : HEADLIGHTS (2) Sealed Beam, Round, with Chrome Plated Bezels
- : JUMP START STUD Located on Positive Terminal of Outermost Battery
- : PARKING LIGHT Integral with Front Turn Signal and Rear Tail Light
- : STARTER SWITCH Electric, Key Operated
- : STOP, TURN, TAIL & B/U LIGHTS Dual, Rear, Combination with Reflector
- : TURN SIGNAL SWITCH Self-Cancelling for Trucks, Manual Cancelling for Tractors, with Lane Change Feature
- : WINDSHIELD WIPER SWITCH 2-Speed with Wash and Intermittent Feature (5 Pre-Set Delays), Integral with Turn Signal Lever
- : WINDSHIELD WIPERS Single Motor, Electric, Cowl Mounted
- : WIRING, CHASSIS Color Coded and Continuously Numbered

HORN, ELECTRIC (2) Disc Style

POWER SOURCE Cigar Type Receptacle without Plug and Cord

ALTERNATOR {Leece-Neville AVI160P2013} Brush Type; 12 Volt 160 Amp. Capacity, Pad Mount, with Remote Sense

BODY BUILDER WIRING Back of Standard Cab at Left Frame or Under Extended or Crew Cab at Left Frame; Includes Sealed Connectors for Tail/Amber Turn/Marker/ Backup/Accessory Power/Ground and Sealed Connector for Stop/Turn

BATTERY SYSTEM (International) Maintenance-Free, (3) 12-Volt 1950CCA Total

RADIO AM/FM/WB/Clock/3MM Auxiliary Input, with Multiple Speakers

AUXILIARY HARNESS 3.0' for Auxiliary Front Head Lights and Turn Signals for Front Plow Applications

BATTERY BOX Steel with Plastic Cover, 18" Wide, 2, 3, or 4 Battery Capacity, Mounted Left Side Back of Cab

JUMP START STUD Remote Mounted

Includes

: JUMP START STUD Mounted to Battery Box

HORN, AIR Black, Single Trumpet, Air Solenoid Operated

BACK-UP ALARM (Preco 1059) Electronic: Solid State. Dual Function. 112 dBA

WINDSHIELD WIPER SPD CONTROL Force Wipers to Slowest Intermittent Speed When Park Brake Set and Wipers Left on for a Predetermined Time

Description

SWITCH, TOGGLE, FOR WORK LIGHT Lighted; on Instrument Panel and Wiring Effects for Customer Furnished Back of Cab Light

HEADLIGHTS Long Life Halogen; for Two Light System

RUNNING LIGHT (2) Daytime

CLEARANCE/MARKER LIGHTS (5) {Truck Lite} Amber LED Lights, Flush Mounted on Cab or Sunshade

TEST EXTERIOR LIGHTS Pre-Trip Inspection will Cycle all Exterior Lamps Except Back-up Lights

HEADLIGHTS ON W/WIPERS Headlights Will Automatically Turn on if Windshield Wipers are turned on

STARTING MOTOR {Delco Remy 38MT Type 300} 12 Volt; less Thermal Over-Crank Protection

INDICATOR, LOW COOLANT LEVEL with Audible Alarm

ALARM, PARKING BRAKE Electric Horn Sounds in Repetitive Manner When Vehicle Park Brake is "NOT" Set, with Ignition "OFF" and any Door Opened

CIRCUIT BREAKERS Manual-Reset (Main Panel) SAE Type III with Trip Indicators, Replaces All Fuses

TURN SIGNALS, FRONT Includes LED Side Turn Lights Mounted on Fender

FENDER EXTENSIONS Rubber

LOGOS EXTERIOR, ENGINE Badges

INSULATION, UNDER HOOD for Sound Abatement

GRILLE Stationary, Chrome

INSULATION, SPLASH PANELS for Sound Abatement

BUG SCREEN Mounted Behind Grille

FRONT END Tilting, Fiberglass, with Three Piece Construction; for WorkStar

PAINT SCHEMATIC, PT-1 Single Color, Design 100

Includes

: PAINT SCHEMATIC ID LETTERS "GM"

PAINT TYPE Base Coat/Clear Coat, 1-2 Tone

PAINT CLASS Premium Color

OVER THE AIR PROGRAMMING for Cummins Engines

PROMOTIONAL PACKAGE Government and Municipal Silver Package; Two Year Limited Subscription of On-Command Service Information (Formerly Fleet ISIS), and On-Command Parts Information (Formerly Fleet Parts Catalog), Requires Specific Feature Combinations

CLUTCH Omit Item (Clutch & Control)

ANTI-FREEZE Red, Extended Life Coolant; To -40 Degrees F/ -40 Degrees C, Freeze Protection

BLOCK HEATER, ENGINE 120V/1000W, for Cummins ISB/B6.7/ISL/L9 Engines

PTO EFFECTS, ENGINE FRONT Less PTO Unit, Includes Adapter Plate on Engine Front Mounted

ENGINE, DIESEL (Cummins B6.7 300) EPA 2017, 300 HP @ 2600 RPM, 660 lb-ft Torque @ 1600 RPM, 2600 RPM Governed Speed, 300 Peak HP (Max)

VENDOR WARRANTY, ENGINE (Cummins) B6.7 Engine, 3-Year Unlimited Miles Standard Warranty

FAN DRIVE (Horton Drivemaster) Direct Drive Type, Two Speed with Residual Torque Device for Disengaged Fan Speed

Includes

: FAN Nylon

Description

RADIATOR Cross Flow, Series System; 1228 Sqln Aluminum Radiator Core and 1167 Sqln Charge Air Cooler

Includes

- : DEAERATION SYSTEM with Surge Tank
- : HOSE CLAMPS, RADIATOR HOSES Gates Shrink Band Type; Thermoplastic Coolant Hose Clamps
- : RADIATOR HOSES Premium, Rubber

AIR CLEANER Dual Element, with Integral Snow Valve and In-Cab Control

Includes

: GAUGE, AIR CLEANER RESTRICTION Air Cleaner Mounted

THROTTLE, HAND CONTROL Engine Speed Control; Electronic, Stationary, Variable Speed; Mounted on Steering Wheel

EMISSION COMPLIANCE Federal, Does Not Comply with California Clean Air Idle Regulations

ENGINE CONTROL, REMOTE MOUNTED Provision for; Includes Wiring for Body Builder Installation of PTO Controls; with Ignition Switch Control for Cummins ISB/B6.7 or ISL/L9 Engines

FEDERAL EMISSIONS (Cummins B6.7) EPA, OBD and GHG Certified for Calendar Year 2017

TRANSMISSION, AUTOMATIC {Allison 3000_RDS_P} 5th Generation Controls; Close Ratio, 6-Speed, with Double Overdrive; On/Off Hwy; Includes Oil Level Sensor, with PTO Provision, Less Retarder, with 80,000-lb GVW & GCW Max.

OIL COOLER, AUTO TRANSMISSION (Modine) Water to Oil Type

TRANSMISSION SHIFT CONTROL (Allison) Push-Button Type; for Allison 3000 & 4000 Series Transmission

TRANSMISSION OIL Synthetic; 29 thru 42 Pints

ALLISON SPARE INPUT/OUTPUT for Rugged Duty Series (RDS); General Purpose Trucks, Construction

TRANSMISSION TCM LOCATION Located Inside Cab

SHIFT CONTROL PARAMETERS Allison 3000 or 4000 Series Transmissions, 5th Generation Controls, Performance Programming

PTO LOCATION Left Side of Transmission

AXLE, REAR, SINGLE {Dana Spicer S23-170D} Single Reduction, 23,000-lb Capacity, Driver Controlled Locking Differential, R Wheel Ends . Gear Ratio: 5.57

<u>Includes</u>

: REAR AXLE DRAIN PLUG (1) Magnetic, For Single Rear Axle

Notes

- : The following features should be considered when calculating Rear GAWR: Rear Axles; Rear Suspension; Brake System; Brakes, Rear Axles; Rear Axles; Rear Suspension; Brake System; Brakes, Rear Axles; Rear Axles; Rear Suspension; Brake System; Brakes, Rear Axles; Rear Axles; Rear Suspension; Brake System; Brakes, Rear Axles; Rear Axles; Rear Suspension; Brake System; Brakes, Rear Axles; Rear
- : When Specifying Axle Ratio, Check Performance Guidelines and TCAPE for Startability and Performance

SUSPENSION, RR, SPRING, SINGLE Vari-Rate; 23,500-lb Capacity

Notes

: The following features should be considered when calculating Rear GAWR: Rear Axles; Rear Suspension; Brake System; Brakes, Rear Air Cam; Brake Shoes, Rear; Special Rating, GAWR; Wheels; Tires.

SPRINGS, REAR AUXILIARY Multileaf; 4,500-lb Capacity

SHOCK ABSORBERS, REAR (2)

AXLE, REAR, LUBE {EmGard FE-75W-90} Synthetic Oil; 30 thru 39.99 Pints

DEF TANK 9.5 U.S. Gal. 35.9L Capacity, Frame Mounted Outside Left Rail, Under Cab

FUEL/WATER SEPARATOR Cummins Supplied on Engine, with 12 Volt DC Heater, with Water-in-Fuel Sensor

FUEL TANK Top Draw; Non-Polished Aluminum, 26" Diam., 70 U.S. Gal., 265 L Capacity Mounted Left Side, Under Cab

Description

CAB Conventional

Includes

- : ARM REST (2) Molded Plastic; One Each Door
- : COAT HOOK, CAB Located on Rear Wall, Centered Above Rear Window
- : CUP HOLDERS Two Cup Holders, Located in Lower Center of Instrument Panel
- : DOME LIGHT, CAB Rectangular, Door Activated and Push On-Off at Light Lens, Timed Theater Dimming, Integral to Console, Center Mounted
- : GLASS, ALL WINDOWS Tinted
- : GRAB HANDLE, CAB INTERIOR (1) "A" Pillar Mounted, Passenger Side
- : GRAB HANDLE, CAB INTERIOR (2) Front of "B" Pillar Mounted, One Each Side
- : INTERIOR SHEET METAL Upper Door (Above Window Ledge) Painted Exterior Color
- : STEP (4) Two Steps Per Door

CAB SIDE EXTENDERS (FAIRINGS) with Integral Grab Handle Left Side

GRAB HANDLE, CAB INTERIOR (2) Safety Yellow

GAUGE CLUSTER English with English Electronic Speedometer

<u>Includes</u>

- : GAUGE CLUSTER (6) Engine Oil Pressure (Electronic), Water Temperature (Electronic), Fuel (Electronic), Tachometer (Electronic), Voltmeter, Washer Fluid Level
- : ODOMETER DISPLAY, Miles, Trip Miles, Engine Hours, Trip Hours, Fault Code Readout
- : WARNING SYSTEM Low Fuel, Low Oil Pressure, High Engine Coolant Temp, and Low Battery Voltage (Visual and Audible)

GAUGE, OIL TEMP, AUTO TRANS, for Allison Transmission

IP CLUSTER DISPLAY On Board Diagnostics Display of Fault Codes in Gauge Cluster

GAUGE, DEF FLUID LEVEL

SEAT, DRIVER {National 2000} Air Suspension, High Back with Integral Headrest, Cloth, Isolator, 1 Chamber Lumbar, 2 Position Front Cushion Adjust, -3 to +14 Degree Back Angle Adjust

Includes

: SEAT BELT 3-Point, Lap and Shoulder Belt Type

MIRROR, CONVEX, LOOK DOWN {Lang Mekra} Right Side; 6" x 10 1/4", with Bright Finish

MIRRORS (2) {Lang Mekra} Styled; Rectangular, Power Both Sides, Thermostatically Controlled Heated Heads, Clearance Lights LED, Bright Finish Heads & Brackets, Breakaway Type, 7.09" x 15.75" & Integral Convex Both Sides, 102" Inside Spacing

GRAB HANDLE Chrome; Towel Bar Type with Anti-Slip Rubber Inserts; for Cab Entry Mounted Left Side Only at "B" Pillar

MIRROR, CONVEX, HOOD MOUNTED (2) {Lang Mekra} Bright, Heated, Left and Right Sides 7.44" Sq

SEAT, PASSENGER (National) Non Suspension, High Back, Fixed Back, Integral Headrest, Cloth

SEAT BELT All Orange; 1 to 3

AIR CONDITIONER (Blend-Air) with Integral Heater & Defroster

Includes

- : HEATER HOSES Premium
- : HOSE CLAMPS, HEATER HOSE Mubea Constant Tension Clamps
- : REFRIGERANT Hydrofluorocarbon HFC-134A

INSTRUMENT PANEL Center Section, Ergonomic Panel

HVAC FRESH AIR FILTER

CAB INTERIOR TRIM Premium

Includes

: "A" PILLAR COVER Molded Plastic

Description

- : CAB INTERIOR TRIM PANELS Cloth Covered Molded Plastic, Full Height; All Exposed Interior Sheet Metal is Covered Except for the Following: with a Two-Man Passenger Seat or with a Full Bench Seat the Back Panel is Completely Void of Covering
- : CAB SOUND INSULATION Includes Dash and Engine Cover Insulators
- : CAB, INTERIOR TRIM, CLOSEOUT Lower Dash Closeout Panel; Molded Plastic; Under Instrument Panel Driver Side
- : CONSOLE, OVERHEAD Molded Plastic; With Dual Storage Pockets with Retainer Nets, CB Radio Pocket, Speakers, and Reading Lights
- : COURTESY LIGHT (2) Mounted In Front Map Pocket Left and Right Side
- : DOOR TRIM PANELS with Cloth Insert on Bolster Driver and Passenger Doors
- : FLOOR COVERING Rubber, Black
- : GAUGE, TEMPERATURE, AMBIENT Includes Wiring and Sensor With Display Unit Mounted in Cluster
- : HEADLINER Soft Padded Cloth
- : INSTRUMENT PANEL TRIM Molded Plastic with Black Center Section
- : STORAGE POCKET, DOOR (2) Molded Plastic (Carpet Texture), Full-Length; Driver and Passenger Doors
- : SUN VISOR (3) Padded Vinyl: 2 Moveable (Front-to-Side) Primary Visors, Driver Side with Vanity Mirror and Toll Ticket Strap, plus 1 Auxiliary Visor (Front Only), Driver Side

CAB REAR SUSPENSION Air Bag Type

WINDSHIELD WIPER BLADES Snow Type

WHEELS, FRONT (Accuride 28828) DISC; 22.5x8.25 Rims, Powder Coat Steel, 2-Hand Hole, 10-Stud, 285.75mm BC, Hub-Piloted, Flanged Nut, with .472" Thick Increased Capacity Disc and with Steel Hubs

WHEELS, REAR (Accuride 28828) DUAL DISC; 22.5x8.25 Rims, Powder Coat Steel, 2-Hand Hole, 10-Stud, 285.75mm BC, Hub-Piloted, Flanged Nut, with .472" Thick Increased Capacity Disc and with Steel Hubs

BDY INTG, REMOTE POWER MODULE Mounted Inside Cab behind Driver Seat; Up to 6 Outputs & 6 Inputs, Max. 20 amp. per Channel, Max. 80 amp Total (Includes 1 Switch Pack with Latched Switches)

BDY INTG, PTO ACCOMMODATION for Electric over Hydraulic PTO, Does Not Include Solenoids, with Latched Switch Mounted on Dash Includes Audible Alarm and Indicator Light in Gauge Cluster (Requires 1 Remote Power Module input & 1 output)

- (4) TIRE, REAR 11R22.5 Load Range G HDR2 (CONTINENTAL), 491 rev/mile, 75 MPH, Drive
- (2) TIRE, FRONT 11R22.5 Load Range H HSC1 (CONTINENTAL), 496 rev/mile, 75 MPH, All-Position

Cab schematic 100GM

Location 1: 4017, Dark Safety Yellow (Prem)

Chassis schematic N/A

Services Section:

WARRANTY Standard for WorkStar 7300/7400 (4x2, 4x4, 6x4, 6x6), Effective with Vehicles Built January 2, 2015 or Later, CTS-2002U

SERVICES, TOWING {Navistar} Service Call to 36-Month/Unlimited Mileage to the Nearest Navistar Dealer for Navistar Warrantable Failure as Contract Defined; Includes Engine Failure if Supplier Declines Tow Coverage & ESC Supplied thru Navistar; \$550 (USA) Maximum Benefit per Incident

June 15, 2017

Financial Summary 2018 7300 SFA 4X2 (SA515)

(US DOLLAR)

<u>Description</u>		<u>Price</u>
Total Factory List Price Including Options:		\$119,086.00
Total Preparation And Delivery:		\$2,800.00
Freight	\$2,200.00	
Total Freight:		\$2,200.00
Total Factory List Price Including Freight:		\$124,086.00
Less Customer Allowance:		(\$34,099.00)
Total Vehicle Price:		\$89,987.00
Total Sale Price:		\$89,987.00
Total Per Vehicle Sales Price:		\$89,987.00
Net Sales Price:		\$89,987.00

Thank you for the opportunity to offer our quotation for your equipment needs. We look forward to your acceptance of this proposal. All prices are firm for thirty days from the date of this quotation. Prices are subject to revision after this date. Payment terms are C.O.D. No credit card payments will be accepted.

Pricing may be subject to federal, state, local taxes and surcharges at time of invoicing.

Despite all efforts by McCandless Truck Center LLC to meet delivery dates, certain contingencies which cannot be foreseen or guarded against may cause delays in production and delivery. Customer agrees that McCandless Truck Center, LLC shall not be held liable for any damages for delays in delivery.

Approved by Seller:	Accepted by Purchaser:
Official Title and Date	Firm or Business Name
Authorized Signature	Authorized Signature and Date
This proposal is not binding upon the seller without Seller's Authorized Signature	
	Official Title and Date

The TOPS FET calculation is an estimate for reference purposes only. The seller or retailer is responsible for calculating and reporting/paying appropriate FET to the IRS.