

Series 2018 Wastewater Enterprise Revenue Bonds

Department of Finance Department of Public Works

January 2018





Agenda

- Proposed 2018 Wastewater Enterprise Revenue Bonds
 - \$30M Citywide Storm and Sanitary Capital Projects
 - \$77M Platte to Park Hill
- 2016-2021 Storm and Sanitary Program Update
- Included Bond Projects
- Key Financing Terms
- Tentative Financing Timetable





2018 Wastewater Enterprise Revenue Bonds

Authorizes the issuance of City and County of Denver Wastewater Enterprise Revenue Bonds, Series 2018 in a principal amount not to exceed \$107 million for the purpose of funding:

- \$30 million for citywide storm and sanitary capital projects identified as part of Wastewater's 2016-2021 Capital Program
- \$77 million for Platte to Park Hill project, for total bond funding of \$206 million for this project
- Associated costs of issuance (attorney fees, rating agencies fees, feasibility report, underwriter fees, etc.)





2016-2021 CIP -- \$226.4M

\$133.1M

- -- Neighborhood Needs
- -- Focus Basins

\$25.8M

- -- Focus Waterways
- -- Studies & Design
- -- Local Match

\$21.4M

- -- Green Infrastructure
- -- Site Scale
- -- Regional/Sub-Regional

\$46.1M

- -- Capital Improvements
- -- Areas of Change
- -- Operational Efficiencies

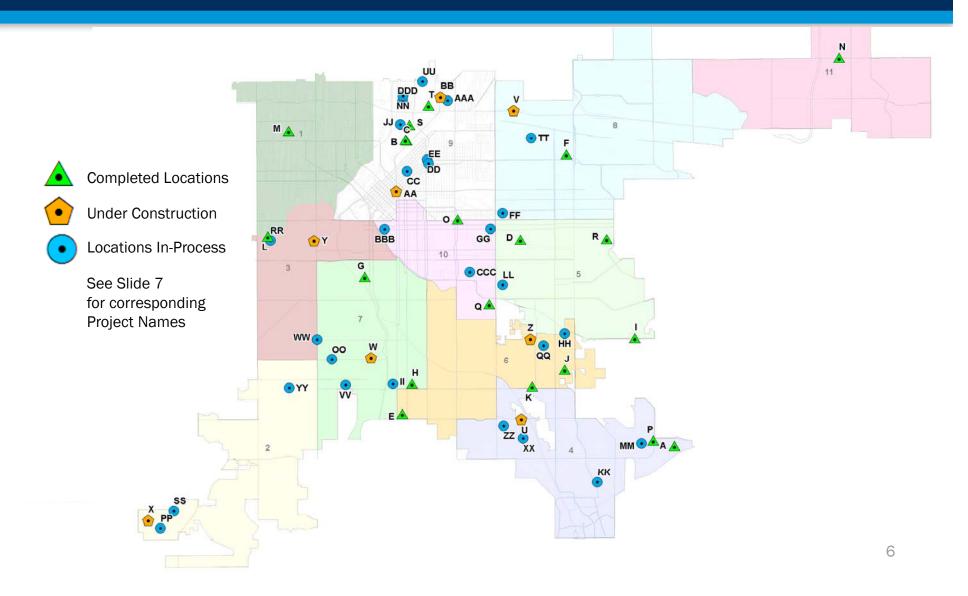
www.denvergov.org/wcpm



\$226M Wastewater 6-Year Capital Program (2016-2021) Performance









	Completed Locations						
А	Kennedy Ballpark Detention						
В	33rd Street Outfall: South Platte River						
С	33rd Street Outfall: Arkins to Mtn Cement						
D	General Storm: 11th Ave - Elm to Holly						
Е	General Storm: 141 E Vassar						
F	General Storm: 33rd & Olive inlet reconstruct						
G	General Storm: 3rd Ave & Mariposa						
Н	General Storm: Asbury Ave - Logan to Pearl						
Ι	General Storm: Dayton & Mississippi						
J	General Storm: Mexico & Oneida						
К	General Storm: S Hudson & Pacific Pl						
L	General Storm: W 11th Ave & Wolff St						
Μ	General Storm: 41st & Osceola						
Ν	UDFCD CIP: First Creek Restoration						
0	Water Quality: Carla Madison Rec Ctr						
Р	Water Quality: Hampden Heights						
Q	Water Quality: Cherry Creek South Dr						
R	General Sanitary: Westerly Creek at 11th Ave						
S	General Sanitary: 50th & Washington						
Т	General Sanitary: 48th & 49th Ave Phase 1						
$\mathbf{\bullet}$	Under Construction						
U	E Yale Avenue Storm						
V	Park Hill Storm Phase V						
W	Sanderson Gulch Reach 1						
Х	Glenbrook Detention Basin						
Y	General Storm: 10th Ave & Grove						
Z	General Storm: South Forest Street						
AA	Water Quality: 21st & Broadway						
BB	General Sanitary: 48th & 49th Ave - Brighton Blvd						

\bullet	Locations In-Process					
CC	27th Street Interceptor, Phase 1					
DD	33rd Street Outfall - Curtis to Lafayette					
EE	Marion Street System, Phase 1					
FF	E. 16th Avenue System					
GG	Jackson Street System					
HH	Oneida & Tennessee, Phase 1					
Ш	General Storm: 1997 S Acoma alley					
IJ	General Storm: 43rd and Sherman					
KK	General Storm: 8202 E Lehigh					
LL	General Storm: E Ellsworth Ave (Graland)					
MM	General Storm: Hampden Heights laterals					
NN	General Storm: Platte Farm Open Space					
00	General Storm: S Carlan Ct Outfall					
PP	UDFCD CIP: Bowles Ditch Separation					
QQ	UDFCD CIP: Cherry Creek Stabilization					
RR	UDFCD CIP: Lakewood Gulch - Wolff to Sheridan					
SS	UDFCD CIP: Marston Lake Drainageway Reaches 7,8,9					
Π	Water Quality: 38th & Holly Pond Retrofit					
UU	Water Quality: 52nd & Emerson (Carpio-Sanguinette)					
VV	Water Quality: Asbury & Tejon Park					
WW	Water Quality: Federal Blvd - Alameda to Mississippi					
XX	Water Quality: High Line Canal					
YY	Water Quality: Lowell & Evans					
ZZ	Water Quality: University Hill Library Parking Lot					
AAA	General Sanitary: 48th & 49th Ave - Brighton to York					
BBB	General Sanitary: 13th Avenue - Delaware to Grant					
CCC	General Sanitary: Cherry Creek Improvements					
DDD	General Sanitary: Globeville Improvements					

For additional information: www.denvergov.org/wpm



Proposed Storm and Sanitary Projects

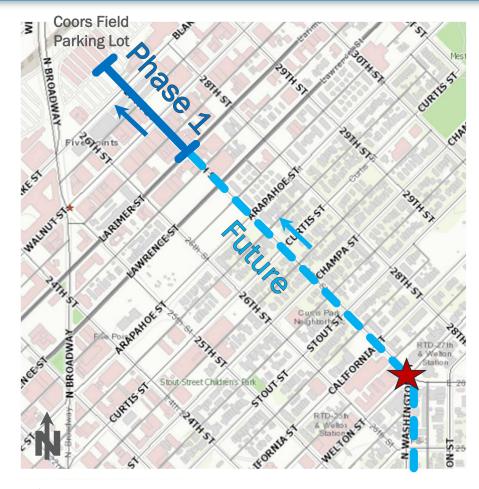
- 27th St Interceptor Ph 1 \$7,000,000
 33rd Street Outfall Ph 4 \$9,000,000
 Storm Focus Basins
- General Storm \$8,000,000
 Citywide Curb & Gutter \$3,000,000
 Storm Neighborhood Needs
- General Sanitary \$3,000,000 Sanitary Neighborhood Needs

\$30,000,000



Total





27th Street Interceptor Phase 1 \$7,000,000



27th/Welton | 26th/Washington looking north

★ - Significant flooding location





33rd Street Outfall Phase 4 \$9,000,000



★ - Significant flooding location



General Storm \$8,000,000

Potential Locations	Council District
N Stuart St Improvements	1
W Byers Pl (aka 269 S Newton)	3
8202 E Lehigh Dr	4
Hampden Heights laterals	4
E Ellsworth Ave (Graland School)	5
Exposition and Fillmore (aka 805 S Milwaukee)	6
S Platte River Dr	7
S Carlan Ct Outfall	7
1997 S Acoma alley	9
Platte Farm Open Space	9
43 rd and Sherman	9

General Sanitary \$3,000,000

. / /	
Potential Locations	Council District
48th/49 th Sanitary Improvements	9
Globeville Sanitary Improvements	9
Cherry Creek Sanitary Improvements	10
13 th Avenue – Delaware to Grant	10

Citywide Curb & Gutter \$3,000,000

. , ,					
Potential Locations	Council District				
West Highland, Sloan's Lake, West Colfax	1				
Sun Valley, Harvey Park	3				
Goldsmith, Hampden	4				
Montbello	11				

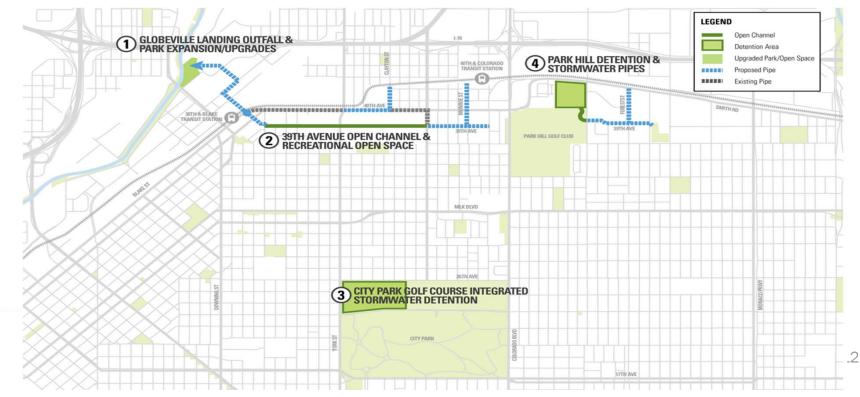
Listed locations may not represent all program work locations and are subject to change 11



Platte to Park Hill \$77M Revenue Bonds

Bond proceeds will provide <u>all remaining bond funding</u> to complete construction of the Platte to Park Hill project, which will receive total bond funding of **\$206 million**

- \$115 million issued in 2016 resulted in \$129 million of project proceeds
- \$77 million from 2018 issuance to primarily fund costs related to 39th Avenue open channel and Park Hill pipes and detention





Platte to Park Hill Program Budget

	Scope											
Sources	Base				Partner		Additional			Tot		
Wastewater Enterprise Fund	\$	14.9	Μ	\$	-		\$	-		\$	14.9	М
2016 Wastewater Revenue Bond	\$	129.3	Μ	\$	-		\$	-		\$	129.3	Μ
2018 Wastewater Revenue Bond*	\$	76.7	Μ	\$	-		\$	-		\$	76.7	Μ
Interest Earnings	\$	0.6	Μ	\$	-		\$	-		\$	0.6	Μ
Environmental Service Enterprise Fund	\$	4.0	Μ	\$	-		\$	-		\$	4.0	Μ
Urban Drainage and Flood Control District	\$	9.5	Μ	\$	-		\$	-		\$	9.5	Μ
Colorado Department of Transportation	\$	63.0	Μ	\$	-		\$	12.7	Μ	\$	75.7	Μ
Capital Improvement Fund	\$	-		\$	-		\$	13.3	М	\$	13.3	Μ
Wastewater Enterprise Fund (Sanitary)	\$	-		\$	2.4	Μ	\$	-		\$	2.4	Μ
Denver Water	\$	-		\$	5.0	Μ	\$	-		\$	5.0	М
Total	\$	298.0	Μ	\$	7.4	Μ	\$	26.0	Μ	\$:	331.4	Μ

- Partner Scope includes additional scope not related to Base Project
- Additional Scope includes neighborhood improvements not eligible for WW Enterprise Funds.





Platte to Park Hill Program Budget

				Scope								
Uses		Base			Partner			Additional			Total	
Globeville Landing Outfall	\$	62.6	Μ	\$	-		\$	2.0	М	\$	64.6	Μ
City Park Golf Course	\$	40.0	Μ	\$	5.0	М	\$	-		\$	45.0	Μ
39th Avenue Greenway / Park Hill*	\$	65.0	Μ	\$	-		\$	13.2	Μ	\$	78.2	Μ
Park Hill Phase 5	\$	5.2	Μ	\$	2.4	Μ	\$	-		\$	7.6	Μ
Program Management*	\$	6.0	Μ	\$	-		\$	-		\$	6.0	Μ
Program Contingency*	\$	34.4	Μ	\$	-		\$	2.0	М	\$	36.4	Μ
Real Estate	\$	60.5	Μ	\$	-		\$	8.8	М	\$	69.3	Μ
Other Program Cost (Planning, Fee, etc.)	\$	24.3	Μ	\$	-		\$	-		\$	24.3	Μ
Total	\$2	98.0	Μ	\$	7.4	Μ	\$	26.0	Μ	\$ 33	31.4	Μ

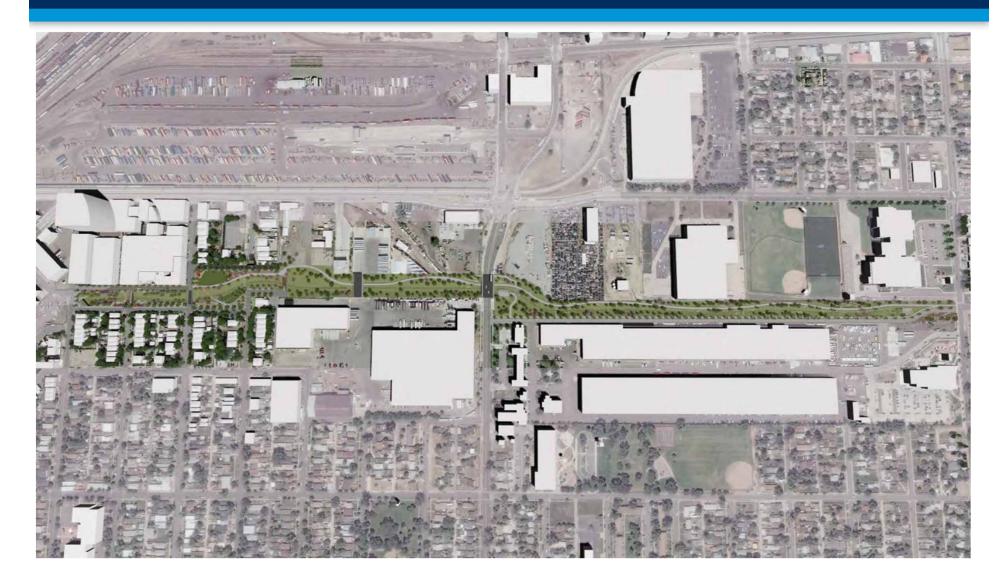
*2018 Wastewater Revenue Bond funded amounts:

- 39th Ave Greenway / Park Hill \$57.0M
- Program Management \$3.0M
- Program Contingency \$ 6.7M





Platte to Park Hill 39th Avenue Greenway Scope





Platte to Park Hill Park Hill Scope





Key Financing Terms

Par Amount	Up to \$107 million
Interest Rate	Not to exceed 4.5%*, tax-exempt
Term	Not to exceed 30 years
Annual Debt Service	Approximately \$6 million* year, generally level debt service
Expected Ratings	AAA / Aa1 / AAA (S&P, Moody's, Fitch), same as existing
Competitive Sale	Achieves lowest cost of funds for the City

* Based on current market conditions and expected ratings.

The final par amount and interest rate will be determined on the day of pricing and is dependent on market conditions.



Tentative Financing Timetable

January 2 January 8 January 9 January 16 January 18 January 22 January 29 February 7* Late February* Submit Ordinance Request Reading of 20-93 Finance & Governance Committee Mayor Council Filing bond documents First Reading Second Reading Pricing Closing

* May be delayed depending on market factors



2018 Wastewater Enterprise Revenue Bonds

Questions?



