The Forum PAB



Finance and Governance Committee

Michael Kerrigan, Financial Analyst Specialist

Legislative Summary

Resolution request to approve and evidence the intention of the City and County of Denver to issue an amount not to exceed \$10M of Multifamily Housing Revenue Bonds for The Forum project to support the acquisition and renovation of an affordable housing project.

- The Forum project is an acquisition and renovation of an existing 100 unit affordable housing project located at 250 W. 14th Avenue.
- Developer is The Colorado Coalition for the Homeless and its affiliates.
- The project is a 10-story, 100 unit affordable housing project. The units are restricted to 40% of Area Median Income.
- Renovation scope includes updates to the building exterior, building systems, common areas, and residents' units.
- The project fulfills a City goal by preserving affordable housing in the downtown area of the City.

PAB Overview

Private Activity Bond (PAB) capacity

- PABs are tax-exempt bonds issued by or on behalf of the City, often to help attract investments into projects with a public benefit, like affordable housing.
- Through PABs, the City can borrow at tax-exempt rates for entities to lower the borrowing costs, but the City does not pledge its credit for these bonds.
- PABs allow entities to access Low-Income Housing Tax Credits (LIHTC), which further reduces the borrowing costs.
- The Internal Revenue Service allows a limited amount of tax exempt PABs to be issued, thus creating a PAB allocation process based on a state's population.
- PABs are not voter approved bonds pledging the City's full faith and credit.



PAB Financing

City intends to use a portion of its PAB capacity for the project

- PAB is a tax-exempt borrowing tool for a privately-owned project which meets a
 qualified public purpose in this case long-term affordable rental housing.
 - Interest paid on the bonds is exempt from federal taxation, thus lowering the interest rate and costs for the project.
 - If a multi-family project is awarded 4% LIHTCs, the IRS requires at least 50% of the project costs to be financed with PABs.
 - The amount of PABs that can be issued in a state is limited under federal law based on the state's population; the issuer must therefor allocate a portion of the limited PAB capacity to the financing.
- PAB issuance typically requires two legislative actions:
 - 1. Inducement Resolution- reserves the PAB capacity for the project.
 - 2. Bond Ordinance- approves the bonds and related financing documents.

Inducement Resolution

- Officially reserves \$10,000,000 of PAB capacity specifically for The Forum project.
- Requires the project to come back to City Council to issue the bonds and approve all necessary financing documents.
- After passage the Inducement Resolution sets a date of reference for IRS regulations.
 - Costs incurred 60 days prior to the Inducement Resolution become eligible bond expenses.

Anticipated Timeline

- Inducement resolution timeline
 - 3/8/2021- Resolution request deadline
 - 3/16/2021- FINGOV Committee or consent
 - 3/23/2021- Mayor Council
 - 3/30/2021- City Council meeting

Fall-

Come back to City Council for bond ordinance approval and committee presentation.

Questions:

Michael.Kerrigan@denvergov.org

720-913-5550



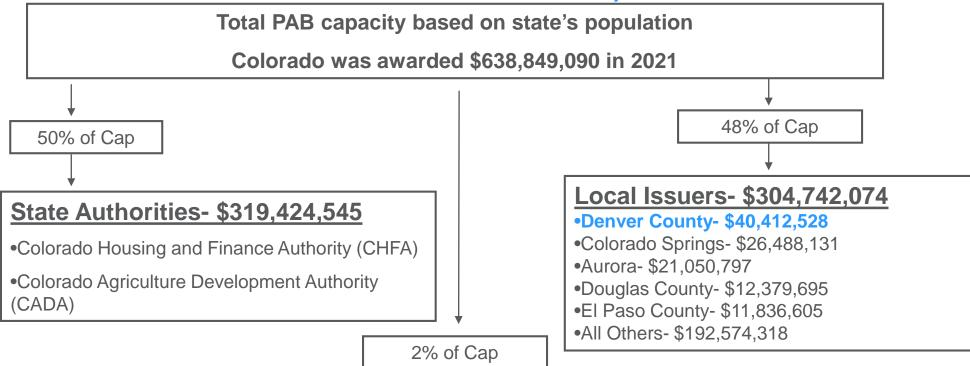


What is a PAB?

- A bond issued by local and state governments and agencies for the purpose of financing a project that is owned and operated by a private party.
- The interest paid on the bonds is exempt from Federal taxation.
- Essentially a PAB lowers the financing costs for a project.
 - Provides opportunities for affordable housing projects to be completed.
- The Internal Revenue Service allows a limited amount of tax exempt PABs to be issued, thus creating the PAB allocation process based on a state's population.



PAB Allocation Process- administered by DOLA



Statewide Balance- \$14,682,471

- •Remaining or relinquished PAB Cap
- •Available to all issuers upon application to DOLA
- •September 15th, relinquished PAB Cap becomes part of the statewide balance
- •December 31st, unallocated PAB Cap expires unless distributed to a local authority with the ability to carryforward up to 3 years



PAB Allocation Parameters

- Once local government is awarded the PAB allocation, the IRS allows the PAB allocation to be carried forward up to 3 years.
- By Feb. 15 each year the IRS requires issuers to make an irrevocable election for the carryforward from the previous year.
 - Issuers elect to carry forward their PAB into "buckets". Historically Denver has designated its carryforward towards Single Family Mortgage/MCC and Multifamily uses.
- Typically the City applies for and receives additional PAB allocation from the unused Statewide Balance.



City Use of PABs

- Typically in Denver PABs have been used for:
 - Affordable Housing Projects
 - Mortgage Credit Certificate Programs

City's PAB Partners

- Denver Housing Authority
 - Provides affordable housing options to citizens
- Colorado Housing Finance Authority
 - Provides affordable housing and financing options for income restricted housing units
- Private Developers
 - Provides Low Income Housing Tax Credit projects creating income restricted housing units.



Denver's Current PAB Allocations as of March 2021

Sources and Uses of PAB Allocation												
PAB Year	<u>Sources</u>		<u>Uses</u>		Source/Use Description	Remaining PAB		Current Carryforward Amounts Remaining				Funination
PAB Tear								Single Fami MCC	ly &	- <u>Multifamily</u>		<u>Expiration</u>
2021	\$	40,412,528			Direct Allocation for 2021	\$	40,412,528	TBD in Feb.	'22	ТВІ) in Feb. '22	12/31/2024
2020			\$	(/ ()()() ()()())	Additional \$2MM assignment to DHA for Thrive		37 400 640	<u></u>			27 400 640	42/24/2022
	\$	1,370,000			Delegation Agreement from CHFA for Freshlo	\$	37,480,648	\$	-	\$	37,480,648	12/31/2023
	\$	38,110,648			Direct Allocation for 2020							
			\$	(10,000,000)	\$10.0MM- CCH The Forum							
			\$	(15,000,000)	\$15.9MM- Mercy 8315 E. Colfax							
2019			\$	(14,200,000)	\$14.2MM- Gorman Avenida del Sol	\$ 5,271,105		\$	-	\$	30,271,105	12/31/2022
			\$	(211,222)	\$27MM- DHA Thrive delegation							
	\$	7,117,002			2019 Statewide Balance Award							
	\$	37,565,325			Direct Allocation for 2019							
2018			\$	(26,788,778)	\$27MM- DHA Thrive delegation							
			\$	171 545 8811	\$25MM- DHA Broadway & DHA Studebaker assignment	\$ -	\$	-	\$	\$ -	12/31/2021	
	\$ \$	11,936,829 36,397,830			2018 Statewide Balance Award Direct Allocation for 2018							
Total PAB Allocation Capacity:				\$	83,164,281	\$	-	\$	67,751,753			

⁻ This color represents proposed PAB uses & sources

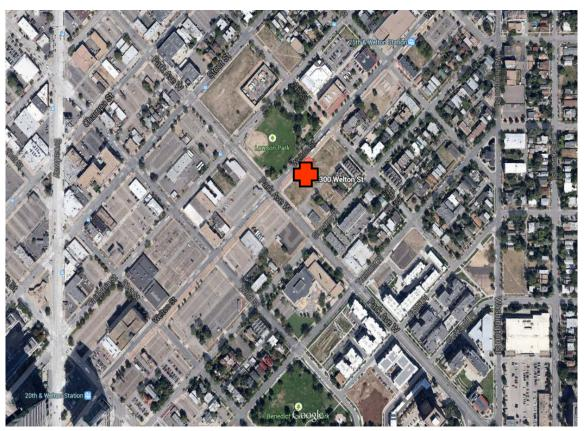


Recent Projects/Programs Supported by Denver's PAB Allocation

- 2300 Welton
- Mariposa Phase VII
- The Colburn
- The Stella
- Avenida Del Sol
- Various CHFA Projects
- Various DHA Projects
- Various MCC Programs



Welton Corridor- 2300 Welton

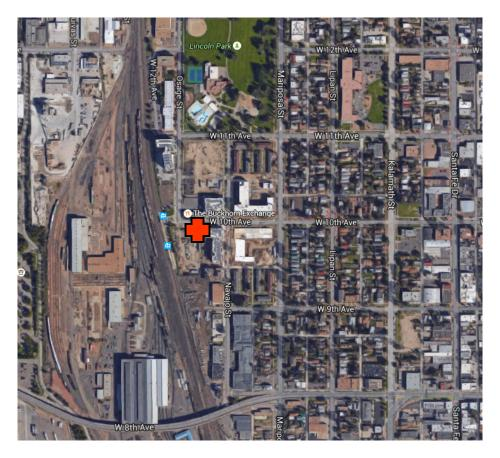




- •233 Units in 2 buildings
 - •11 units @ 30% AMI
 - •212 units @ 60% AMI
- •Approximately 268,000 square feet
 - •Studio, 1 bed, 2 bed, and 3 bed unit mix



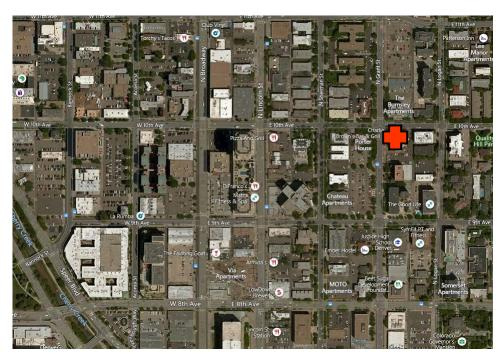
Mariposa Phase VII- 10th and Osage





- •Phase VII is a project in the larger Mariposa Development
- •Mix of 45 senior/disabled apartment housing units.
- •All 45 units are ADA assessable
 - •10 units @ 50% AMI
 - •35 units @ 60% AMI

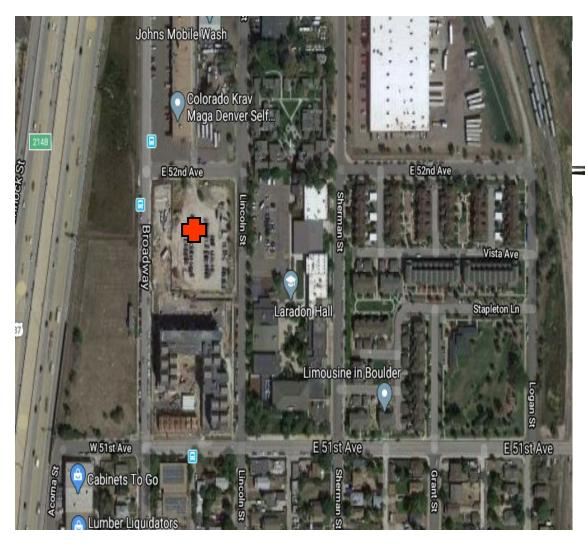
The Colburn- 980 Grant St.



- •Preservation and rehabilitation project
- •91 one-bed efficiency apartment housing units.
 - •23 units @ 30% AMI
 - •68 units @ 60% AMI
- •60 year covenant period due to \$3.45M City loan



The Stella- 5190 N. Broadway





- •New construction project
- •132 unit apartment housing units.
 - •16 units @ 30% AMI
 - •97 units @ 60% AMI
 - •18 units @ 80% AMI
- •60 year covenant period due to \$3.5M City loan



Avenida del Sol- 5190 N. Broadway





- New construction project
- •80 unit apartment housing units.
 - •4 units @ 30% AMI
 - •18 units @ 40% AMI
 - •37 units @ 60% AMI
 - •20 units @ 80% AMI
- •50 year covenant period due to \$1.4M City loan



Various CHFA Projects- Statewide

Project	PAB Allocation Used	# of Units	Type of Units
Copper Peak Apartments Project	\$21,956,795	240	Low income housing units
Northfield at Stapleton Project	\$8,000,000	84	Low income housing units
Renaissance at North Colorado Station Project	\$3,000,000	24	Low income housing units
Westlake Towers Apartments Project	\$5,000,000	50	Low income housing units
13th Avenue II Apartments Project	\$14,000,000	117	Low income housing units
Federally Insured Multi-Family Housing Loan Program Pass-Through Revenue Bonds (Crisman Apartments Project), Series 2016-II	\$10,000,000	114	Low income housing units
Multifamily Note (Manor I and Manor II Apartments Project) Series 2016	\$6,000,000	76	Rehab of low income housing units
Multifamily Revenue Note (Maryel Manor Project) Series 2016	\$2,500,000	50	Low income rental housing units
Multifamily Housing Revenue Bond (Broadway Lofts Project) Series 2016	\$14,000,000	111	Low income housing units
Multifamily Mortgage Revenue Bonds (Centennial Park Apartments Project) Series 2016A & Multifamily Housing Revenue Draw Down Bond (Centennial Park Apartments Project) Series 2016B	\$20,000,000	140	Low income housing units
Multifamily Housing Revenue Note (Congress Park Commons Project), Series 2016	\$3,500,000	32	Low income housing units
Multifamily Housing Revenue Note (Shorter Arms Apartments Project), Series 2016	\$5,000,000	43	Low income housing units
Multi-Family Housing Loan Program Pass-Through Revenue Bonds (Willow Street Residences Project), Series 2016-III	\$5,000,000	80	Rental housing facility
Multifamily Housing Revenue Note (Del Corazon Project), Series 2016	\$13,493,558	197	Rental housing facility
Total	\$131,450,353	1,358	



Various DHA Projects- Citywide

Project	PAB Allocation Used	# of Units	Type of Units
Platte Valley and Gateway North	\$30,000,000	163	Low income housing units
Vida	\$20,000,000	112	Low income housing units
Lowry	\$11,000,000	72	Low income housing units
Mariposa	\$7,500,000	45	Low income housing units
Broadway & Studebaker	\$25,000,000	192	Low income housing units
Total	\$93,500,000	584	



Various MCC Programs- Citywide

MCC Program	PAB Allocation Used	# of MCCs Granted	Program Highlights
2009 MCC Program	\$25,000,000	130	20% credit, no maximum
2012 MCC Program	\$25,000,000	139	30% credit up to \$2,000 maximum
2015 MCC Program	\$37,500,000	165	30% credit up to \$2,000 maximum
2016 MCC Program	\$40,000,000	164	25% credit up to \$2,000 maximum
2017 MCC Program	\$65,000,000	252	25% credit up to \$2,000 maximum
Total	\$192,500,000	990	

